





SWE-73-T
low-cost meter in a small case
input Pt100, Pt500, Pt1000
automatic recognition of 2, 3 and 4-wires circuit connection
RS-485 / Modbus RTU
brightness adjustable in 8 steps
signal peak value detection
all parameters are freely programmable with remote controller
or free configuration software S-Config

The low-cost **SWE-73-T** is a small, simple digital panel indicator, equipped with Pt 100/Pt 500/Pt 1000 type input, with automatic connection recognition (two, three or four wire sensor). The measurement range spans from -100°C to +600°C, and input is fully linearised. Result is showed on 4-digit LED display. The 16-bit A/D converters used in them ensure very high stability and measurement precision. The RS-485 interface makes it easy to set up measurement networks in production process monitoring systems, and also to use the indicators as smart, programmable, digital converters of input signals for computer systems. The meter can be configured with IR remote controller or free S-Config software via the RS-485 communication port. Configuration of the device can also be programmed to the customer's order.

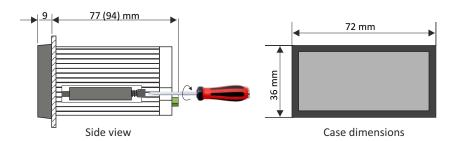
TECHNICAL DATA

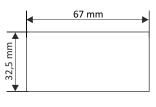
Power supply	$110 \text{V AC} \pm 10\% \text{ separated, } 230 \text{V AC} \pm 10\% \text{ separated or } 24 \text{V DC} \text{ (} 10 \text{V} \div 30 \text{V DC} \text{) not separated from measurement input}$
Power consumption	for 110V AC and 230V AC: max. 1,5 VA; for 24V DC: max. 1 W
Display	LED, red, 4 x 13 mm high, brightness adjustable in 8 steps
Input	temperature Pt100, Pt500, Pt1000, automatic recognition of 2, 3 and 4-conductor connection
Measuring range	-100°C÷600°C with resolution 0,1°C
Accuracy	0.1% @25°C ± one digit
Stability	50 ppm/°C
Communication interface	RS-485, 8N1 and 8N2, 1200 bit/s ÷ 115200 bit/s, Modbus RTU (not galvanically isolated)
Operating temp.	0°C ÷ +50°C (standard), -20°C ÷ +50°C (option)
Storage temp.	-10°C ÷ +70°C (standard), -20°C ÷ +70°C (depending on option)
Protection class	IP 65 (front), available additional frame IP 65 for panel cut-out sealing; IP 20 (case and connection clips)
Case	panel mounting; material: NORYL UL94V-0
Dimensions	case (WxHxD): 72 x 36 x 77 mm (for 10 ÷ 30V DC); 72 x 36 x 94 mm (for 110V AC and 230V AC) panel cut-out dimensions: 67 x 32,5 mm installation depth: min. 78 mm (for 10 ÷ 30V DC); min. 95 mm (for 110V AC and 230V AC) board thickness: max. 5 mm
Weight	approx. 174 g





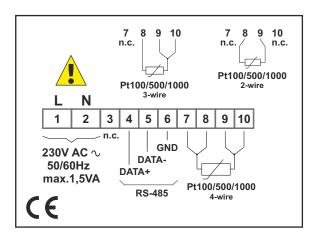
DIMENSIONS






Panel cut-out dimensions

PIN ASSIGNMENTS

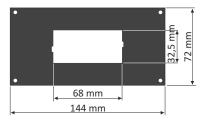


ORDERING



i simex

MOUNTING PLATES



SMP-147/73 to mount 72 x 36 mm size unit in place of 144 x 72 mm cut-out

REMOTE CONTROLLER



The SIR-25 infraRed remote control may be used as external programming keyboard for all SIMEX devices equipped with IR receivers and remote programming functions. Pressing of any local IR controller key, causes transmission of it's code to the device. The remote control features a five-button keyboard, including the F/Σ/RESET function button dedicated to the operation of the devices in the following group: counters, flow meters, and tachometers. Functions of particular keys depend on devices features.

3V DC - 1 lithium battery CR2032 type Power supply voltage:

Operation range: from 0,5 to 5 m (depend on programmed device features)

SOFTWARE



S-Config 2 is used for the simultaneous detection of devices in multiple Modbus RTU networks and allows user to change the configuration of most of them. For each detected device a list of its registers, which the user can modify, is displayed and also additional informations about device parameters (type, address in the network, etc.).

S-Config software can be downloaded from SIMEX website at www.simex.pl



SimCorder Soft is a visualisation application created to facilitate work with advanced networks of the SIMEX devices, for acquisition, visualisation, reporting, archiving, exporting and printing of measurement data from all network devices. You can download measurements from the devices automatically or on demand. There is a possibility of immediate notification about emergency states via SMS or e-mail, which will often allow to quickly resolve an arising problem while avoiding long and expensive stoppages. You can view the measurement data, emergency states and configuration via the internet at every time.

CONVERTERS



The SRS-U4 module is designed to connect a USB host to slave devices equipped with RS-485 interface. The PC with special software can be used as a host. The SRS-U4 unit guarantees full galvanic isolation between USB and RS-485 circuits. The converter can work with any devices equipped with RS-485 interface and contains integrated circuit which supports USB 1.1 and USB 2.0 standards. The main purpose is connection of PC host computer with industrial data acquisition and visualisation systems based on RS-485 interface.

The **SRS-U4** can be also manufactured with DIN mounting adaptor.

