





SRP-147

- process meter with a large 4 x 38 mm display
 - inputs: 0/4-20 mA, 0/1-5V, 0/2-10V, 0-60/75/100/150 mV
- 0, 2 or 4 REL / OC outputs
- analogue output: active or passive, power supply output: 24V DC
 - RS-485 / Modbus RTU
- signal peak value detection
 - free configuration software S-Config

The SRP-147 meter is designed for measuring of typical current or voltage signals. As a main advantage, this device is equipped with a large, 38 mm high LED display. Thanks to wide range of characteristic curves (linear, square root, quadratic, user-defined and volume characteristic for cylindrical tanks) the meters may be used in various process control systems. The 24V DC / 100 mA output is designed to supply measuring transducers, and the RS-485 port enables data transmission in production process monitoring systems. The REL / OC control outputs can adjust the level of measured signal and are controlled according to one or two threshold values. Moreover, the meter can be equipped with analogue outputs, according to the customer selection: active current output, passive isolated current output or active voltage output. The meter can be configured with the local keyboard or free S-Config software via the RS-485 communication port.

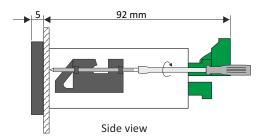
TECHNICAL DATA

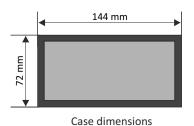
	V ÷ 50V DC; 16V ÷ 35V AC or 85 ÷ 260V AC/DC or 12V AC/DC, all separated
	r 12V AC/DC, 85 ÷ 260V AC/DC and 16V ÷ 35V AC power supply: max. 6.5 VA; for 19V ÷ 50V DC power supply: max. 6.5 W
Display	D, 4 x 38 mm high, red (green - on request), brightness adjustable in 8 steps
Displayed values -99	99 ÷ 9999 + decimal point
to 4 volt	rrent: 0-20 mA or 4-20 mA, programmable, input resistance < 65 Ω (typ. 55 Ω), overload-protected, input current limited 40 mA; oltage: 0-5 V, 1-5V, 0-10V or 2-10V, programmable, input resistance > 50 k Ω illivoltage: 0-60 mV, 0-75 mV, 0-100 mV, 0-150 mV; programmable; input resistance > 100 k Ω cepted prolonged input overload: 20%
Accuracy 0.1	1% @25°C ± one digit
Stability 50	ppm/°C
Binary outputs 0, 2	2 or 4 x REL I _{max} =1A, U _{max} =30VDC/250VAC (cosø=1) or OC I _{max} =30mA, U _{max} =30VDC, P _{max} =100mW
(available with 2 x REL or OC, pas	tive current: operating range 0/4-20 mA (max. 0-24 mA), load resistance 700 Ω max., resolution 13 bit assive current: isolated, operating range 4-20 mA (max. 2,8-24 mA), load resistance 600 Ω @24VDC, resolution 13 bit tive voltage: operating range 0/1-5V, 0/2-10V (max. 0-11V), load resistance min. 2000 Ω , resolution 13 bit
Power supply output 24V	V DC +5%, -10% / max. 100 mA, stabilized
Communication interface RS-	6-485, 8N1 and 8N2, 1200 bit/s ÷ 115200 bit/s, Modbus RTU (not galvanically isolated)
Operating temp. 0°C	C ÷ +50°C (standard), -20°C ÷ +50°C (option)
Storage temp10	0°C ÷ +70°C (standard), -20°C ÷ +70°C (depending on option)
Protection class IP 6	65 (front), optional integrated frame for panel cut-out sealing; IP 20 (case and connection clips)
Case par	nel mounting; material: NORYL - GFN2S E1
par inst	se (WxHxD): 144 x 72 x 100 mm inel cut-out dimensions: 138.5 x 67 mm stallation depth: min. 102 mm bard thickness: standard 7 mm or other depending on used board thickness brackets (see Accessories)
Weight 360	60 g max.

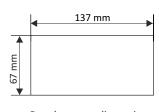


simex

DIMENSIONS

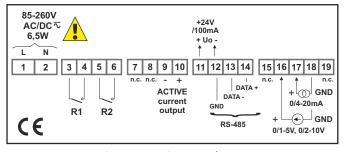


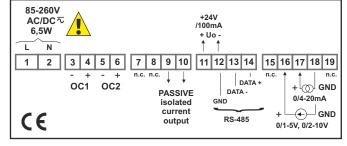




Panel cut-out dimensions

EXAMPLARY PIN ASSIGNMENTS





version with 2 x REL and 1 x AO 0/4-20 mA, active

version with 2 x OC and 1 x AO 4-20 mA, passive

+24V

/100mA

+ Uo -

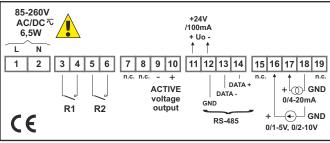
11 12 13 14 15 16 17 18 19

+ lo GND

GND

0/4-20mA

0/1-5V, 0/2-10V



+ | DATA + | DATA + | DATA + | DATA - |

85-260V

6,5W

L N

2

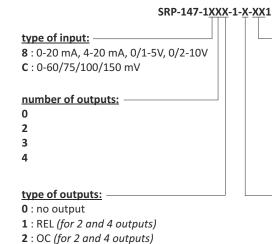
3 4 5 6 7 8

version with 2 x REL and 1 x AO 0/1-5V, 0/2-10V, active

version with 4 x REL

9 10

ORDERING



options:

00: no options

01: integrated frame for panel cut-out sealing

03: green colour LED display

04: integrated frame for panel cut-out sealing + green colour LED display

08: operating temp. -20°C ÷ +50°C

OP: integrated frame for panel cut-out sealing + operating temp. -20°C ÷ +50°C

0L : green colour LED display + operating temp. $-20^{\circ}\text{C} \div +50^{\circ}\text{C}$

OT: integrated frame for panel cut-out sealing + green colour LED display

+ operating temp. -20°C ÷ +50°C

power supply:

3: 24V AC/DC

4:85V ÷ 260V AC/DC

5: 12V AC/DC

3: 2 x REL + 1 x AO (0/4-20 mA, active, non-isolated)

4: 2 x OC + 1 x AO (0/4-20 mA, active, non-isolated)

9:2 x REL + 1 x AO (4-20 mA, passive, isolated)

 $A: 2 \times OC + 1 \times AO$ (4-20 mA, passive, isolated)

B: 2 x REL + 1 x AO (0/1-5V, 0/2-10V, active, non-isolated)

C: 2 x OC + 1 x AO (0/1-5V, 0/2-10V, active, non-isolated)

J simex

BOARD THICKNESS BRACKETS / ADAPTORS







SPH-07

1 ÷ 7 mm board thickness brackets (2 pcs) standard included with device

SPH-05

1 ÷ 5 mm board thickness brackets (2 pcs)

SPH-45

1 ÷ 45 mm board thickness brackets (2 pcs)

SRH-77/147: TS-35 DIN rail brackets for 96 x 48 mm case

SOFTWARE



S-Config 2 is used for the simultaneous detection of devices in multiple Modbus RTU networks and allows user to change the configuration of most of them. For each detected device a list of its registers, which the user can modify, is displayed and also additional informations about device parameters (type, address in the network, etc.).

S-Config software can be downloaded from SIMEX website at www.simex.pl



SimCorder Soft is a visualisation application created to facilitate work with advanced networks of the SIMEX devices, for acquisition, visualisation, reporting, archiving, exporting and printing of measurement data from all network devices. You can download measurements from the devices automatically or on demand. There is a possibility of immediate notification about emergency states via SMS or e-mail, which will often allow to quickly resolve an arising problem while avoiding long and expensive stoppages. You can view the measurement data, emergency states and configuration via the internet at every time.

CONVERTERS



The SRS-U4 converter is designed to connect a USB host to slave devices equipped with RS-485 interface. The PC with special software can be used as a host. The SRS-U4 unit guarantees full galvanic isolation between USB and RS-485 circuits. The converter can work with any devices equipped with RS-485 interface and contains integrated circuit which supports USB 1.1 and USB 2.0 standards. The main purpose is connection of PC host computer with industrial data acquisition and visualisation systems based on RS-485

The SRS-U4 can be also manufactured with DIN mounting adaptor.

