EPIC® SENSORS

Temperature sensor products and services



& LAPP AUTOMAATIO

CONTENT	PAGE
EPIC® SENSORS production program	3
ndustry sectors	
EPIC® SENSORS Pt100 temperature sensors	
Thermocouples	
ndex of datasheets	
Threaded temperature sensor without neck pipe T-B-ØK / W-B-ØK (datasheet 1)	. 12-13
Threaded temperature sensor with neck pipe and thermowell T-B-Ø / W-B-Ø (datasheet 2)	. 14-15
Flanged temperature sensor T-F / W-F (datasheet 3)	. 16-17
Neldable temperature sensor T-D / W-D (datasheet 4)	. 18-19
Threaded temperature sensor with neck pipe and sensing element T-H-12 / W-H-12 (datasheet 5)	. 20-21
ndoor/outdoor resistance temperature sensor W-K-F / W-M-F (datasheet 6)	.22-23
Mineral insulated element T-M-Ø / W-M-Ø (datasheet 7)	. 24-25
mmersible temperature sensor T-A-Ø / W-A-Ø or T-A-Ø-U / W-A-Ø-U (datasheet 8)	.26-27
mmersible thermocouple sensor T-K / T-AK / T-AKK (datasheet 9)	.28-29
Mineral insulated thermocouple or resistance sensor with cable	
T-M-303 / W-M-303 or T-M-302 / W-M-302 (datasheet 10)	
Mineral insulated thermocouple insert with connector T-M-313 or T-M-314 (datasheet 11)	
Mineral insulated insert with connection head T-M-N / W-M-N (datasheet 12)	.34-35
Acid proof temperature sensor for hygienic installation	
W-E-6-HST-S / W-E-6-HST-CLAMP (datasheet 13)	
Pipe surface temperature sensor T-RO / W-RO (datasheet 14)	
Surface temperature sensor T-M-P / W-M-P or T-P / W-P (datasheet 15)	
Temperature sensor with cable T-CABLE / W-CABLE (datasheet 16)	
Bayonet tempera <mark>ture sensor T-B</mark> AJO / W-BAJO (datasheet 17)	
Magnetic temp <mark>erature sensor T-M</mark> AGN / W-MAGN, (datasheet 18)	
Temperature sensor for food industry T-106 / W-106 (datasheet 19)	
Bearing temperature sensor T-BTD / W-BTD (datasheet 20)	
Multi-point temperature sensor T-MP / W-MP or T-MPT / W-MPT (datasheet 21)	
Threaded temperature sensor with cable T-SCREW / W-SCREW (datasheet 22)	
Frace heating sensor W-M-TRACE or 2x W-M-TRACE (datasheet 23)	
Silicone patch sensor T-SIL-PATCH / W-SIL-PATCH or 2xT-SIL-PATCH /2xW-SIL-PATCH (datasheet 24)	
Mineral insulated temperature sensor for multipoint measurement nxT-MP-303 (datasheet 25)	
Autoclave temperature sensor with cable W-63 or 2xW-63 (datasheet 26)	
Thermowells	
Adjustable flanges	
Welding sleeves	
Connection heads	
Compression fittings	
Connectors for thermocouples	
Compensating cables for thermocouple sensors	
Fhermocouple cable standards (color codes)	
Services	
JCI VICCO	. 7 1

EPIC® SENSORS PRODUCTION PROGRAM

Lapp Automaatio has manufactured temperature sensors for nearly 30 years. We have extensive experience in producing temperature sensors for power plants, Exareas, the oil and gas, pulp & paper, machine building, and hygienic industries.

We manufacture vibration-proof resistance and thermocouple sensing elements which are mineral insulated. Our standard product line consists of 25 basic structures, which can be altered according to customer specifications. In addition to the wide standard product range, we also provide individual, customer specific solutions. The principles of our services are high quality sensors, fast deliveries, cost-effectiveness and low risk for the customer.

Our own manufacturing guarantees short delivery times also for application specific special sensors, for example our range of ATEX and IECEx certified sensors for potentially explosive areas. All demanding precision welding is performed with laser welding equipment at our production facilities in Finland.

PRODUCED EPIC® SENSORS TEMPERATURE SENSORS

- Pt100 (2xPt100, 3xPt100)
- Pt1000
- Thermocouples
- Thermowells
- Flanged thermowells
- Pt 100 with silicon well
- Cable probes
- Bayonet probes
- Ceramic sensors
- Coated thermowells
- Multi-point temperature sensors
- Ex-approved sensors
- Bearing temperature sensors
- · Temperature sensors with magnet
- Immersible temperature sensors
- Customer specific solutions
- Materials used are stainless, acid-proof, and heat-resistant steel, titanium, Hastelloy and polyamids, among others.

OUR APPROVALS AND CERTIFICATES

- DNV ISO9001:2015 and ISO14001:2015 Management system certificates
- EESF 18 ATEX Q 006 product quality assurance notification
- IECEx FI/EESF/QAR18.0004 quality assessment report
- ATEX product certificates for all Ex d, Ex e, and Ex i sensors
- IECEx product certificates for specific Ex d, Ex e, and Ex i sensors
- RU-T-Metrological Russian metrological certificate for TC sensors
- RU-W-Metrological Russian metrological certificate for RTD sensors
- EAC Russian certificate (Ex)
- Ex e Korean KCs certificate for thermocouple T-M 303 sensors
- Ex e Korean KCs certificate for Pt 100 W-M 303 sensors
- Ex e Korean KCs certificate for Pt 100 bayonet sensors
- Ex e Korean KCs certificate for Pt 100 cable sensors.

5-YEAR WARRANTY

We rely on the craftsmanship and quality of our sensor manufacturing and want this to be beneficial to our customers in planning and maintaining their temperature measuring systems. That is why we grant a five year product warranty for EPIC® SENSORS temperature sensors.



ENERGY AND PULP & PAPER INDUSTRIES

The long tradition of Finnish pulp & paper plants with their self-contained power production, has taught us to deal with extreme materials, temperatures and scale of machinery.

Even in the changing environment, this vast knowledge can be adapted to renewable energy applications and advanced, smart production automation.

OIL, GAS, AND PETROCHEMICAL INDUSTRIES

We have a long history in delivering and manufacturing temperature measurement solutions for oil refineries, bio-diesel plants and the petrochemical industry.

We have delivered temperature instrumentation solutions for:

- Columns
- Trace heating
- Reactor temperature measurements (inside reactors, single point, multi-point and surface)
- Furnaces
- Pipelines
- Laboratories
- Oil tanks
- Ethylene plants
- Underground oil reservoirs
 Bio-diesel manufacturing and pyrolysis processes
- Flare temperature measurement.

HYGIENIC INDUSTRY

EPIC® SENSORS temperature sensors can be used in areas where strict hygiene is required and extreme cleaning processes are used.

Our range of temperature sensors include many products designed specifically for hygienic applications.

The temperature sensors can be customized for all kinds of cleaning processes.

Hygienic solutions are used in the food & beverage, pharmaceutical, and medical equipment industries, and clean room solutions, for example.

MACHINE BUILDING INDUSTRY

We have a wide variety of solutions for the machine building applications.

When measuring temperature in machine building, it is essential to take into account vibration, thermal stability and screening. We have developed sensor variations, which specially suit the machine building designs; confined installation spaces, easy assembly and cost effective solutions.

We have accumulated experience in electric motor stators, different energy chain applications, circuit boards, gear oil & bearing, and transformer measurements, to name a few.

We design and manufacture temperature measurement sensors, no matter how big or small the application.

SENSORS FOR EX-AREAS

EPIC® SENSORS temperature sensors are also manufactured for different kind of potentially explosive areas and zones.

We have implemented temperature measurement applications related to potentially explosive areas for more than ten years. The risk of explosion can be caused by flammable liquids, gases or dust.

Temperature measurements have been made for a variety of devices and applications used in Ex-areas. For example:

- Pipes/tanks
- Trace heating control
- Electrical equipment and components
- Gearboxes
- Pumps and pump/motor combinations.

Solutions can be executed according to the application requirements, with the following protection types:

- Flameproof enclosure Ex db ATEX-certified
- Increased safety Ex e ATEX- / IECEx-certified
- Dust protection by housing Ex tb ATEX- / IECEx-certified
- Intrinsic safety Ex i ATEX- / IECEx-certified.

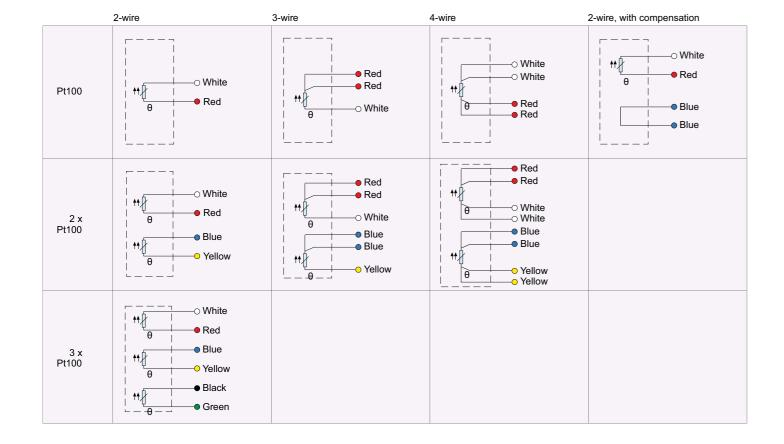
PT100 TEMPERATURE SENSORS PRODUCED PT100 PROBES

EPIC® SENSORS PT100 TEMPERATURE SENSORS

- The measurement is based on resistance principle
- The measurement element material is platinum and the resistance value is 100 ohm at 0 °C temperature
- Platinum has a positive resistance temperature factor so the resistance increases with rising temperature
- Resistance variation is according to IEC 60751
- Long term stability is the main advantage compared to other temperature measuring methods. Change of measurement value is smaller than $0.2 \Omega / 0 ^{\circ}C$
- One sensor structure can include several Pt100 resistances: 1, 2 or 3 × Pt100 (the most common is 1 × Pt-100)
- For different measuring circuits the resistance element can be produced in different versions: 2-, 3- or 4-wire connection, most accurate version is 4-wire connection
- Standard version of the industrial Pt 100 sensor is vibration proof, additionally it can be produced as an extra vibration proof version for extreme conditions.



PT100 CONNECTIONS



VIBRATION PROOF RESISTANCE SENSING **ELEMENTS, SHEATH CONSTRUCTION**

- · Standard sheath material AISI 316L
- Diameter 1.6...8 mm
- 2-, 3- and 4-wire connection + compensation loop
- Precision classes: Class A, B, 1/3 DIN and 1/10 DIN.

CABLE PROBES

- Diameter and length according to specification (AISI 316)
- Various cable options
- As thermocouples
- As Pt100 probes (1xPt100, 2xPt100, other norms on
- 2-, 3- and 4-wire connection (Pt 100)
- and Class 1 (TC)

Length according to specification

- As Pt100 probes (1x Pt100, 2x Pt100, other norms on request)

- request)
- Precision classes: Class A, B, 1/3 DIN, 1/10 DIN (Pt100)
- · Various coupling options.

EXAMPLES OF PRECISION CLASSES FOR, WIRE WOUND RESISTORS AND THIN FILM RESISTORS

For wire wound resistors		For film resi	istors	Tolerance value
Tolerance class	Temperature range of validity °C	Tolerance class	Temperature range of validity °C	
W 0.1	-100 to +350	F 0.1	0 to +150	± (0.1 + 0.0017 t)
W 0.15	-100 to +450	F 0.15	-30 to +300	± (0.15 + 0.002 t)
W 0.3	-196 to +660	F 0.3	-50 to +300	± (0.3 + 0.005 t)
W 0.6	-196 to +660	F 0.6	-50 to +600	± (0.6 + 0.001 t)
a t = modulus of temperature in °C without regard to sign.				

EPIC® SENSORS Pt100 sensors are usually manufactured with wire wound resistors of tolerance class A. Other classes and resistor types on request.

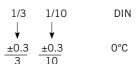
BAYONET PROBES

- Diameter 6 and 8mm (AISI 316)
- Various cable options
- As thermocouples
- As Pt100 probes (1xPt100, 2xPt100, other norms on request)
- 2-, 3- and 4-wire connection (Pt 100)
- Precision classes: Class A, B, 1/3 DIN, 1/10 DIN (Pt100) and Class 1 (TC)
- · Various coupling options.

TOLERANCE CLASSES FOR PT100 THERMO-METERS ACCORDING TO STANDARD IEC 60751

Tolerance	Temperature rang	Tolerance value		
class	Wire wound resistors	Film resistors		
AA	-50 to +250	0 to +150	± (0.1 + 0.0017 t)	
А	-100 to +450	-30 to +300	± (0.15 + 0.002 t)	
В	-196 to +600	-50 to +500	± (0.3 + 0.005 t)	
С	-196 to +600	-50 to +600	± (0.6 + 0.001 t)	
a \mid t \mid = modulus of temperature in °C without regard to sign.				

If the required precision exceeds the values given in precision class A, then class AA will be used or the fractions will be based on class B, for instance:



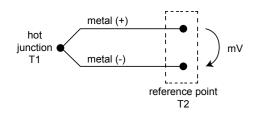
The fractional values are not valid for the total measurement range, only at point 0 °C.

THERMOCOUPLES

EPIC® SENSORS thermocouple sensor produces an mV measuring signal, which is proportional to temperature depending on which TC type is used.

MEASURING PRINCIPLE

When two wires of different metals or metal alloys (thermo wires) are joined together in one end (hot junction), a thermocouple is formed. The free ends of those wires form a reference point. If there is a temperature difference between hot junction T1 and reference point T2, a thermal electromotive force (voltage) is created in the thermocouple, the level of this voltage is proportional only to temperature difference T1-T2 and to materials, which the thermocouple is formed of (Seebeck effect).



For that reason it is important to have the reference point as stable as possible, when it is moved to a location of standard temperature (reference temperature) using extension wire or insulated thermo wire.

COLD JUNCTION COMPENSATION (CJC)

A temperature transmitter or measuring system needs information from the reference point (cold junction) temperature T2. Variations in the reference point temperature are compensated with CJC measuring (Cold Junction Compensation). The temperature transmitters' CJC measurement can be done by internal measurement or with a resistance sensor (RTD) installed on the connector. If the reference point is far from the transmitter, a separate temperature measurement is required to measure and compensate the temperature at that point.

VIBRATION-PROOF THERMOCOUPLES, SHEATH CONSTRUCTION

- Diameter 0.5...8 mm
- Standard sheath material Inconel 600 or AISI 316
- Precision class 1
- Length according to specification.

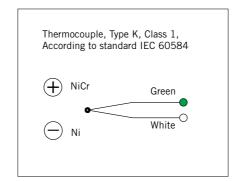


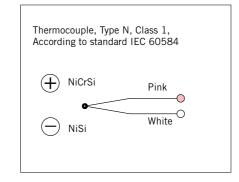
TEMPERATURE RANGES AND TOLERANCES OF THERMOCOUPLE TYPES

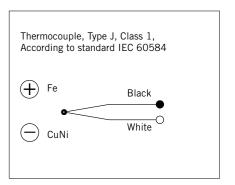
Туре	Accuracy class	Temperature range °C	Constant value °C	Tolerances allowed
Т	1 2 3	-40+350 -40+350 -200+40	± 0.5 ± 1.0 ± 1.0	± 0.004 [t] ± 0.0075 [t] ± 0.015 [t]
Е	1 2 3	-40+800 -40+900 -200+40	± 1.5 ± 2.5 ± 2.5	± 0.004 [t] ± 0.0075 [t] ± 0.015 [t]
J	1 2	-40+750 -40+750	± 1.5 ± 2.5	± 0.004 [t] ± 0.0075 [t]
K and N	1 2 3	-40+1000 -40+1200 -200+40	± 1.5 ± 2.5 ± 2.5	± 0.004 [t] ± 0.0075 [t] ± 0.015 [t]
R and S	1 2	0+1600 0+1600	± 1.0 ± 1.5	± [1+(t-1100) ×0.003] °C ± 0.0025 [t]
L*		-200+400 +400+900		± 3.0 °C ± 0.75 %

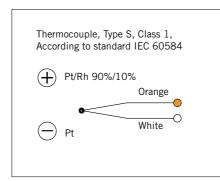
^{*} Type L is defined in standard DIN 43710, all other types in standard IEC 60584.

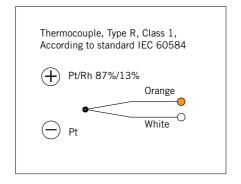
THERMO ELEMENT CONNECTIONS












INDEX OF DATASHEETS INDEX OF DATASHEETS


1 Threaded temperature sensor without neck pipe T-B-ØK / W-B-ØK



page 14-15

2 Threaded temperature sensor with neck pipe and thermowell T-B-Ø / W-B-Ø

10 Mineral insulated thermo-



3 Flanged temperature sensor T-F / W-F

page 16-17

11 Mineral insulated

thermocouple insert with



4 Weldable temperature sensor T-D / W-D

page 18-19

12 Mineral insulated insert with

connection head T-M-N / W-M-N



5 Threaded temperature sensor

with neck pipe and sensing element T-H-12 / W-H-12

page 20-21

13 Acid proof temperature

sensor for hygienic installation W-E-6-HST-S /



6 Indoor/outdoor resistance

temperature sensor W-K-F / W-M-F

page 22-23



7 Mineral insulated element T-M-Ø / W-M-Ø



8 Immersible temperature sensor T-A-Ø / W-A-Ø or T-A-Ø-U / W-A-Ø-U

page 26-27

16 Temperature sensor

9 Immersible thermocouple sensor T-K / T-AK / T-AKK



page 28-29



page 30-31


18 Magnetic temperature sensor T-MAGN / W-MAGN



page 32-33

19 Temperature sensor for food industry

T-106 / W-106



page 34-35

20 Bearing temperature sensor T-BTD / W-BTD



page 36-37

21 Multi-point



page 38-39


22 Threaded temperature sensor



15 Surface temperature sensor T-M-P / W-M-P or T-P / W-P

page 40-41

23 Trace heating sensor TW-M-TRACE or 2x W-M-TRACE



page 42-43

17 Bayonet temperature sensor T-BAJO / W-BAJO



page 44-45



page 46-47

26 Autoclave temperature sensor

with cable W-63 or 2xW-63



page 48-49



page 50-51



page 52-53



page 54-55



page 56-57



page 58-59

25 Mineral insulated temperature sensor for multipoint measurement nxT-MP-303



page 60-61

page 62-63

EPIC® SENSORS T-B-ØK / W-B-ØK

Threaded temperature sensor without neck pipe

Features

- according to DIN 43772 form 2
- temperature range -40...+250 °C
- Pt 100 or thermocouple as sensing element
- Pt 100 accuracy class A as standard delivery
- thermocouple accuracy class 1 as standard delivery
- AISI 316L as standard delivery material, other materials on request
- MI cable structured sensor element
- internal sensor element replaceable on the fly
- tailored solutions according to customer specific needs
- ATEX and IECEx compatible Ex db and Ex i versions available
- 3D step models available on request.

Typical applications

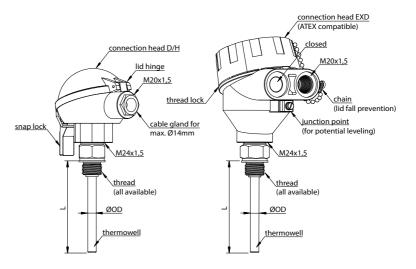
- energy and power plant technology
- process industry
- chemical industry
- machinery and vessel construction
- manufacturing industry.



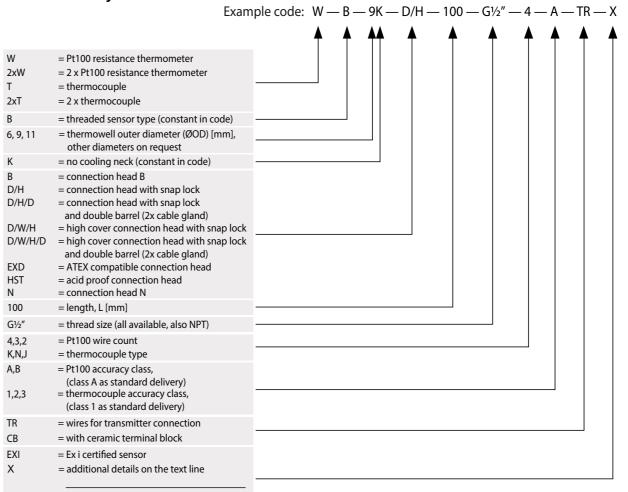
Technical data

Materials	AISI 316L, maximum temperature +250 °C, temporarily +300 °C, other materials on request
Thread	G, R, metric and NPT threads as standard delivery, other threads on request
Tolerances Pt100 (IEC 60751)	A tolerance $\pm 0.15 + 0.002$ x t, operating temperature -100+450 °C B tolerance $\pm 0.3 + 0.005$ x t, operating temperature -196+600 °C B 1/3 DIN, tolerance $\pm 1/3$ x (0.3 + 0.005 x t), operating temperature -196+600 °C B 1/10 DIN, tolerance $\pm 1/10$ x (0.3 + 0.005 x t), operating temperature -196+600 °C
Tolerances thermocouple (IEC 60584)	Type J tolerance class 1 = -40375 °C \pm 1.5 °C, 375750 °C \pm 0.004 x t Type K and N tolerance class 1 = -40375 °C \pm 1.5 °C, 3751000 °C \pm 0.004 x t
Temperature range Pt 100	-40+250 °C
Temperature range thermocouple	-40+250 °C
Approvals	ATEX, IECEx, EAC Ex, EAC EMC, METROLOGICAL PATTERN APPROVAL
Quality certificate	ISO 9001:2015 and ISO 14001:2015 issued by DNV
IP rating	IP65, higher IP rating on request


Drawing



Product code key



Installation examples



EPIC® SENSORS T-B-Ø / W-B-Ø

Threaded temperature sensor with neck pipe and thermowell

Features

- according to DIN 43772 form 2G
- temperature range -200...+1200 °C
- neck pipe for heat source clearance
- Pt 100 or thermocouple as sensing element
- thermowell material according to the application
- Pt100 accuracy class A as a standard delivery
- thermocouple accuracy class 1 as standard delivery
- MI cable structured sensor element
- internal sensor element replaceable on the fly
- tailored solutions according to customer specific needs
- ATEX and IECEx compatible Ex db and Ex i versions available
- neck pipe length 145 mm as standard delivery, other lengths on request
- 3D step models available on request.

Typical applications

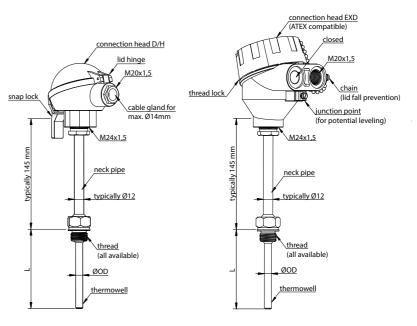
- energy and power plant technology
- process industry
- chemical industry
- machinery and vessel construction
- manufacturing industry.



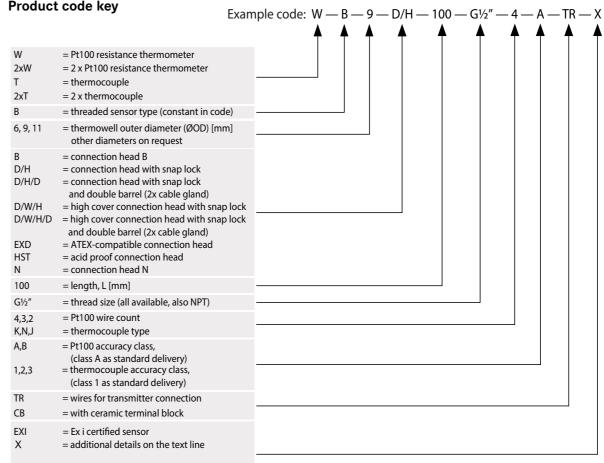
Technical data

Materials	AISI 316L, maximum temperature +550 °C, temporarily +600 °C, Other materials on request
Thread	G, R, metric and NPT threads as standard delivery, other threads on request
Tolerances Pt100 (IEC 60751)	A tolerance $\pm 0.15 + 0.002$ x t, operating temperature -100+450 °C B tolerance $\pm 0.3 + 0.005$ x t, operating temperature -196+600 °C B 1/3 DIN, tolerance $\pm 1/3$ x (0.3 + 0.005 x t), operating temperature -196+600 °C B 1/10 DIN, tolerance $\pm 1/10$ x (0.3 + 0.005 x t), operating temperature -196+600 °C
Tolerances thermocouple (IEC 60584)	Type J tolerance class 1 = -40375 °C \pm 1.5 °C, 375750 °C \pm 0.004 x t Type K and N tolerance class 1 = -40375 °C \pm 1.5 °C, 3751000 °C \pm 0.004 x t
Temperature range Pt100	-200+550 °C
Temperature range thermocouple	-200+1200 °C depending on thermocouple type and cooling neck length Neck pipe length = 250 mm → maximum temperature +750 °C Neck pipe length = 300 mm → maximum temperature +1000 °C Neck pipe length = 350 mm → maximum temperature +1200 °C
Approvals	ATEX, IECEx, EAC Ex, EAC EMC, METROLOGICAL PATTERN APPROVAL
Quality certificate	ISO 9001:2015 and ISO 14001:2015 issued by DNV
IP rating	IP65, higher IP rating on request

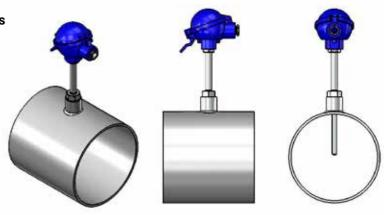
Drawing



Product code key



Installation examples



EPIC® SENSORS T-F / W-F


Flanged temperature sensor

Features

- according to DIN 43772 form 2F
- temperature range -200...+1200 °C
- neck pipe for heat source clearance
- AISI 316L as standard delivery material, other materials on request
- Pt100 or thermocouple as sensing element
- · Pt100 accuracy class A as standard delivery
- thermocouple accuracy class 1 as standard delivery
- MI cable structured sensor element
- internal sensor element replaceable on the fly
- flange size and type according to customer application
- tailored solutions according to customer specific needs
- ATEX and IECEx compatible Ex db and Ex i versions
 available
- typical neck pipe length 145 mm, other lengths on request
- 3D step models available on request.

Typical applications

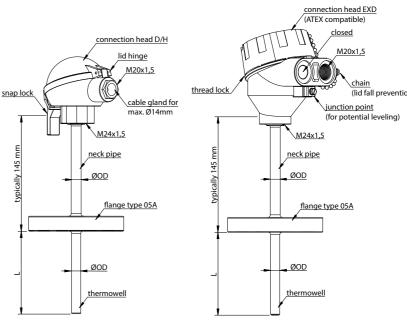
- energy and power plant technology
- process industry
- chemical industry
- machinery and vessel construction
- manufacturing industry.



Technical data

Thermowell materials	AISI 316L, maximum temperature +550 °C, temporarily +600 °C, Other materials on request
Flange	Flat face DIN EN 1092 -1, type 05A, other flange types on request
Tolerances Pt100 (IEC 60751)	A tolerance $\pm 0.15 + 0.002 \times t$, operating temperature $-100+450 ^{\circ}\text{C}$ B tolerance $\pm 0.3 + 0.005 \times t$, operating temperature $-196+600 ^{\circ}\text{C}$ B 1/3 DIN, tolerance $\pm 1/3 \times (0.3 + 0.005 \times t)$, operating temperature $-196+600 ^{\circ}\text{C}$ B 1/10 DIN, tolerance $\pm 1/10 \times (0.3 + 0.005 \times t)$, operating temperature $-196+600 ^{\circ}\text{C}$
Tolerances thermocouple (IEC 60584)	Type J tolerance class 1 = -40375 °C ±1.5 °C, 375750 °C ±0.004 x t Type K and N tolerance class 1 = -40375 °C ±1.5 °C, 3751000 °C ±0.004 x t
Temperature range Pt100	-200+550 °C
Temperature range thermocouple	-200+1200 °C, depending on thermocouple type and cooling neck length Neck pipe length = 250 mm → temp. max. +750 °C Neck pipe length = 300 mm → temp. max. +1000 °C Neck pipe length = 350 mm → temp. max. +1200 °C
Approvals	ATEX, IECEx, EAC Ex, EAC EMC, METROLOGICAL PATTERN APPROVAL
Quality certificate	ISO 9001:2015 and ISO 14001:2015 issued by DNV
IP rating	IP65, higher IP rating on request

Drawing




	1		1	1						
Product	code key Exam	nple code: W	/ — F — ·	11 — D.	/H — [·]	100 — D	N50/PN40) — 4 — •	A — 7	TR -
W	= Pt100 resistance thermometer			1				Ī		
2xW T 2xT	= 2 x Pt100 resistance thermometer = thermocouple = 2 x thermocouple									
F	= sensor with flange (constant in code)	i								
11, 15, 22	= thermowell outer diameter (ØOD) [mm] (other diameters on request)	İ								
B D/H D/H/D	= connection head B = connection head with snap lock = connection head with snap lock and double barrel (2x cable gland)									
D/W/H D/W/H/D	= high cover connection head with snap lock = high cover connection head with snap lock and double barrel (2x cable gland)									
EXD HST N	= ATEX-compatible connection head = acid proof connection head = connection head N									
100	= length, L [mm]									
DN25/PN40 DN50/PN40 DN80/PN40	= flange size / flange thickness (only typical stocked values listed) (all flange sizes available)									
4,3,2 K,N,J	= Pt100 wire count = thermocouple type									
A,B 1,2,3	= Pt100 accuracy class, (class A as standard delivery) = thermocouple accuracy class, (class 1 as standard delivery)									
TR CB	= wires for transmitter connection = with ceramic terminal block	İ								

Installation examples

= Ex i certified sensor

= additional details on the text line

EXI



EPIC® SENSORS T-D / W-D Weldable temperature sensor

Features

- according to DIN 43772 form 4
- temperature range -200...+1200 °C
- neck pipe for heat source clearance
- with weldable thermowell
- AISI 316L as standard delivery material, other materials on request
- Pt 100 or thermocouple as sensing element
- Pt 100 accuracy class A as standard delivery
- thermocouple accuracy class 1 as standard delivery
- MI cable structured sensor element
- internal sensor element replaceable on the fly
- tailored solutions according to customer specific needs
- ATEX and IECEx compatible Ex db and Ex i versions
 available.
- neck pipe length 165 mm as standard delivery, other lengths on request
- 3D step models available on request.

Typical applications

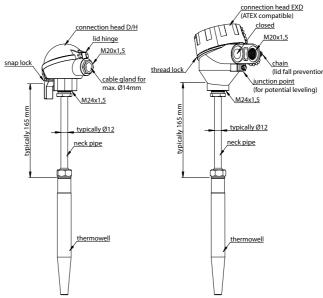
- energy and power plant technology
- process industry
- chemical industry
- machinery and vessel construction
- manufacturing industry.

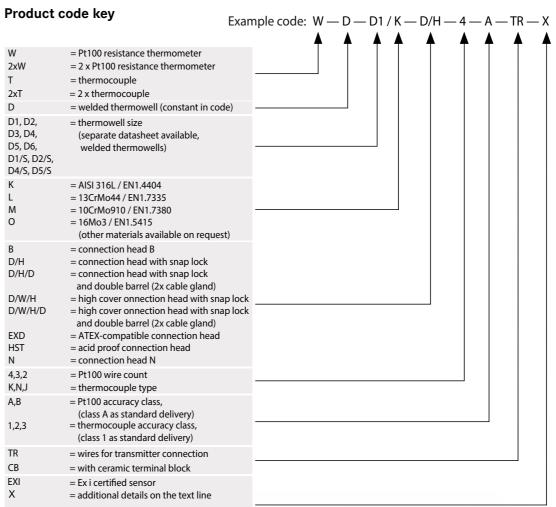


Technical data

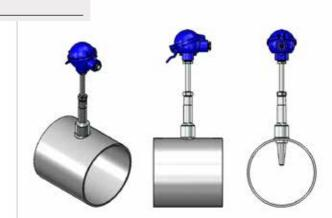
Materials	AISI 316L, max. temperature +550 °C, temporarily +600 °C 13CrMo44/1.7335, max. temperature +550 °C 10CrMo910/1.7380, max. temperature +580 °C 16Mo3/1.5415, max. temperature +480 °C Other materials available on request, for example: AISI S31803/1.4462, SMO254/1.4547, AISI304L/1.4307, TiGr2/3.7035, etc.
Thermowell types	D1, D2, D3, D4, D5, D6 with M18x1,5 thread or D1/S, D2/S, D4/S, D5/S with M14x1,5 thread According to standard DIN 43772 form 4, other thermowell types on request
Tolerances Pt100 (IEC 60751)	A tolerance $\pm 0.15 + 0.002 \times t$, operating temperature -100+450 °C B tolerance $\pm 0.3 + 0.005 \times t$, operating temperature -196+600 °C B 1/3 DIN, tolerance $\pm 1/3 \times (0.3 + 0.005 \times t)$, operating temperature -196+600 °C B 1/10 DIN, tolerance $\pm 1/10 \times (0.3 + 0.005 \times t)$, operating temperature -196+600 °C
Tolerances thermocouple (IEC 60584)	Type J tolerance class 1 = -40375 °C \pm 1.5 °C, 375750 °C \pm 0.004 x t Type K and N tolerance class 1 = -40375 °C \pm 1.5 °C, 3751000 °C \pm 0.004 x t
Temperature range Pt100	-200+550 °C
Temperature range thermocouple	-200+1200 °C depending on thermoelement, thermowell material and cooling neck length Neck pipe length = 250 mm → temp. max. +750 °C Neck pipe length = 300 mm → temp. max. +1000 °C Neck pipe length = 350 mm → temp. max. +1200 °C
Approvals	ATEX, IECEx, EAC Ex, EAC EMC, METROLOGICAL PATTERN APPROVAL
Quality certificate	ISO 9001:2015 and ISO 14001:2015 issued by DNV
IP rating	IP65, higher IP rating on request

Drawing





Installation examples



EPIC® SENSORS T-H-12 / W-H-12


Threaded temperature sensor with neck pipe and sensing element

Features

- temperature range -200...+1200 °C
- neck pipe for heat source clearance
- thread attachable to thermowell or process
- Pt 100 or thermocouple as sensing element
- Pt 100 accuracy class A as standard delivery
- thermocouple accuracy class 1 as standard delivery
- MI cable structured sensor element
- internal sensor element replaceable on the fly
- standard delivery length for sensor element is 315, 375 or 435mm, other lengths available on request
- neck pipe length 165 mm as standard delivery, other lengths on request
- tailored solutions according to customer specific needs
- ATEX and IECEx compatible Ex db and Ex i versions available
- 3D step models available on request.

Typical applications

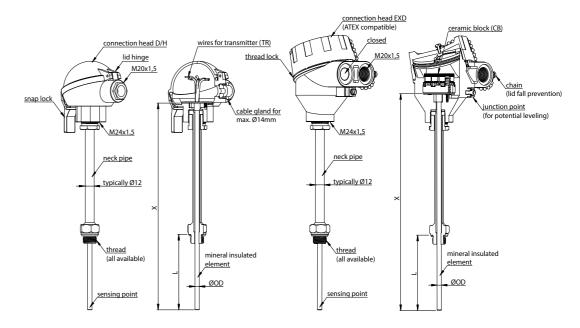
- energy and power plant technology
- process industry
- chemical industry
- machinery and vessel construction
- manufacturing industry.




Technical data

Thread	M14x1.5 or M18x1.5 thread as standard delivery, other threads on request
Internal sensor element diameter	3, 6 or 8 mm
Tolerances Pt100 (IEC 60751)	A tolerance $\pm 0.5 + 0.002$ x t, operating temperature -100+450 °C B tolerance $\pm 0.3 + 0.005$ x t, operating temperature -196+600 °C B 1/3 DIN, tolerance $\pm 1/3$ x (0.3 + 0.005 x t), operating temperature -196+600 °C B 1/10 DIN, tolerance $\pm 1/10$ x (0.3 + 0.005 x t), operating temperature -196+600 °C
Tolerances thermocouple (IEC 60584)	Type J tolerance class 1 = -40375 °C \pm 1.5 °C, 375750 °C \pm 0.004 x t Type K and N tolerance class 1 = -40375 °C \pm 1.5 °C, 3751000 °C \pm 0.004 x t
Temperature range Pt100	-200+550 °C
Temperature range thermocouple	-200+1200 °C depending on thermocouple type, thermowell materials and cooling neck length Neck pipe length = 250 mm → temp. max. +750 °C Neck pipe length = 300 mm → temp. max. +1000 °C Neck pipe length = 350 mm → temp. max. +1200 °C
Approvals	ATEX, IECEx, EAC Ex, EAC EMC, METROLOGICAL PATTERN APPROVAL
Quality certificate	ISO 9001:2015 and ISO 14001:2015 issued by DNV
IP rating	IP65, higher IP rating on request

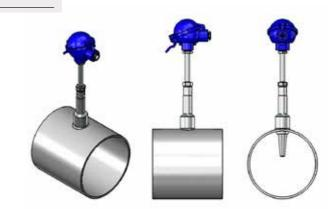
Drawing



Product code key



Installation examples



EPIC® SENSORS W-K-F / W-M-F

Indoor/outdoor resistance temperature sensor

Features

- temperature range -40...+80 °C
- Pt100 as sensing element
- Pt 100 accuracy class A as standard delivery
- fast response time
- can be supplied with mA transmitter
- available with plastic or metal housing
- tailored solutions according to customer specific needs
- thermocouple versions available on request
- ATEX and IECEx compatible Ex db and Ex i versions available.
- 3D step models available on request.

Typical applications

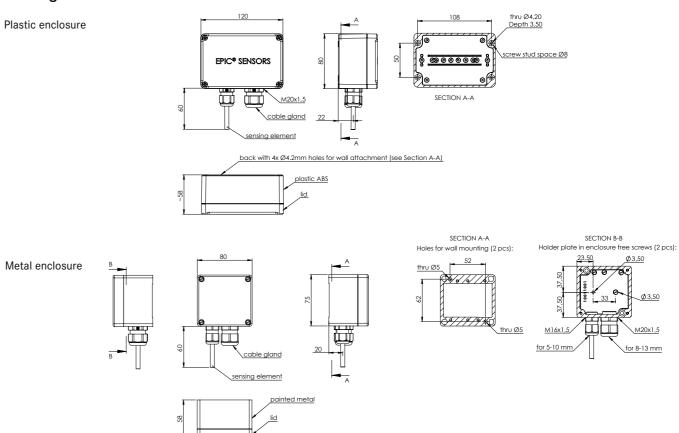
- energy and power plant technology
- process industry
- chemical industry
- machinery and vessel construction
- manufacturing industry.



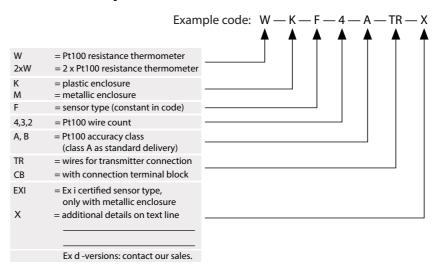
Technical data

Enclosure	Plastic enclosure dimensions 120x80x58 mm (W x H x D), Metal enclosure dimensions 80x75x58 mm (W x H x D) Other enclosures on request
Tolerances Pt100 (IEC 60751)	A tolerance $\pm 0.15 + 0.002$ x t, operating temperature $-100+450$ °C B tolerance $\pm 0.3 + 0.005$ x t, operating temperature $-196+600$ °C B 1/3 DIN, tolerance $\pm 1/3$ x $(0.3 + 0.005$ x t), operating temperature $-196+600$ °C B 1/10 DIN, tolerance $\pm 1/10$ x $(0.3 + 0.005$ x t), operating temperature $-196+600$ °C
Temperature range Pt 100	-40+80 °C, other measurement ranges on request
Approvals	ATEX, IECEx, EAC Ex, EAC EMC, METROLOGICAL PATTERN APPROVAL
Quality certificate	ISO 9001:2015 and ISO 14001:2015 issued by DNV
IP rating	IP65, higher IP rating on request

Drawing




Product code key



Installation examples







25

EPIC® SENSORS T-M-Ø / W-M-Ø

Mineral insulated element

Features

- similar to DIN 43762
- temperature range -200...+1200 °C
- Pt100 or thermocouple as sensing element
- AISI 316L or INCONEL 600 as standard delivery material, other materials on request
- · Pt 100 accuracy class A as standard delivery
- thermocouple accuracy class 1 as standard delivery
- MI cable structured sensor element
- bendable
- tailored solutions according to customer specific needs
- ATEX and IECEx compatible Ex i versions available
- 3D step models available on request.

Typical applications

- · energy and power plant technology
- process industry
- chemical industry
- machinery and vessel construction
- manufacturing industry.

Special applications

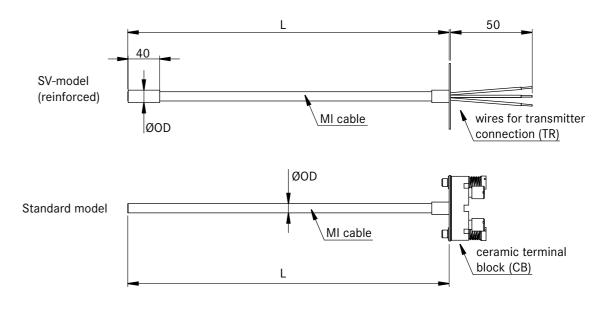
- for very high temperature solutions we can offer special thermocouple inserts with ceramic tubing and platinum wiring up to +1600 °C
- for this type of insert please contact our sales.



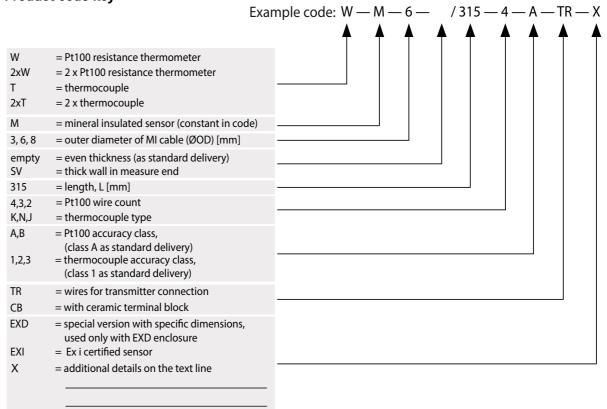
Technical data

Materials	AISI 316L, max. temperature +550 °C, temporarily +600 °C INCONEL 600, max. temperature +1100 °C, temporarily +1200 °C Other materials on request
Tolerances Pt100 (IEC 60751)	A tolerance $\pm 0.15 + 0.002$ x t, operating temperature -100+450 °C B tolerance $\pm 0.3 + 0.005$ x t, operating temperature -196+600 °C B 1/3 DIN, tolerance $\pm 1/3$ x (0.3 + 0.005 x t), operating temperature -196+600 °C B 1/10 DIN, tolerance $\pm 1/10$ x (0.3 + 0.005 x t), operating temperature -196+600 °C
Tolerances thermocouple (IEC 60584)	Type J tolerance class 1 = -40375 °C \pm 1.5 °C, 375750 °C \pm 0.004 x t Type K and N tolerance class 1 = -40375 °C \pm 1.5 °C, 3751000 °C \pm 0.004 x t
Temperature range Pt100	-200+550 °C, depending on sensor housing materials
Temperature range thermocouple	-200+1200 °C, depending on thermocouple type and sensor housing materials
Approvals	ATEX, IECEx, METROLOGICAL PATTERN APPROVAL
Quality certificate	ISO 9001:2015 and ISO 14001:2015 issued by DNV
IP rating	IP65, higher IP rating on request

Drawing



Product code key



W-M-6/315-3-A-CB

Pt100 resistance thermometer for 3 wire measurement, Pt100 with accuracy class A, mineral insulated element with diameter 6 mm and length 315 mm, ceramic block for cable connection.

T-M-8-SV/1500-K-1-TR

Thermocouple type K with accuracy class 1, mineral insulated element with diameter 8 mm and length 1500 mm, reinforced structure, wire ends for connecting 2 wire mA transmitter.


EPIC® SENSORS T-A-Ø / W-A-Ø or T-A-Ø-U / W-A-Ø-U Immersible temperature sensor

Features

- according to DIN 43772 form 1
- temperature range -200...+1200 °C
- AISI 316L/EN1.4044 or heat-resistant steel AISI 446-1/ EN1.4749 as typical material, other materials on request
- available with solid tip
- 200 mm as typical length for the solid tip
- Pt 100 or thermocouple as sensing element
- Pt 100 accuracy class A as standard delivery
- thermocouple accuracy class 1 as standard delivery
- MI cable structured sensor element
- internal sensor element replaceable on the fly
- tailored solutions according to customer specific needs
- ATEX and IECEx compatible Ex db and Ex i versions available
- 3D step models available on request.

Typical applications

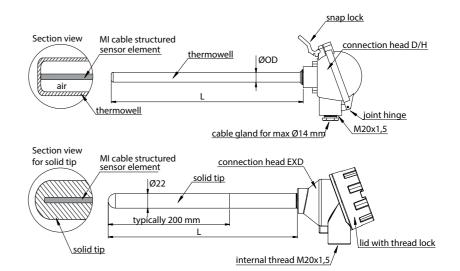
- energy and power plant technology
- process industry
- chemical industry
- machinery and vessel construction
- manufacturing industry.



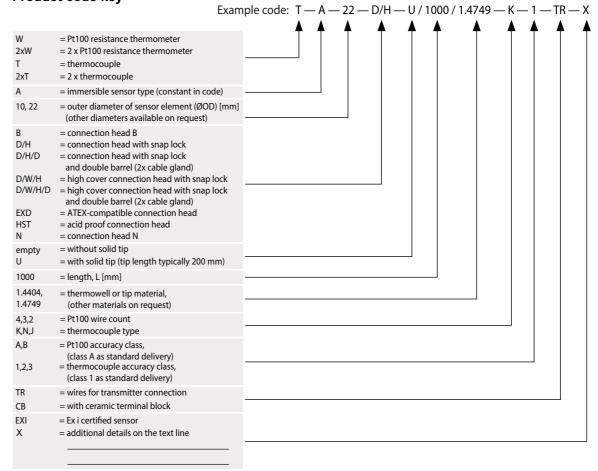
Technical data

Thermowell material	AISI 316L/EN1.4044 max. temperature +550 °C, temporarily +600 °C, AISI 446-1/EN1.4749 max. temperature +1100 °C, temporarily +1200 °C Other materials on request
Thermowell tip material	AISI 316L/EN1.4044 max. temperature +550 °C, temporarily +600 °C AISI 446-1/EN1.4749 max. temperature +1100 °C, temporarily +1200 °C Other materials on request
Tolerances Pt100 (IEC 60751)	A tolerance $\pm 0.15 + 0.002$ x t, operating temperature $-100+450$ °C B tolerance $\pm 0.3 + 0.005$ x t, operating temperature $-196+600$ °C B 1/3 DIN, tolerance $\pm 1/3$ x $(0.3 + 0.005$ x t), operating temperature $-196+600$ °C B 1/10 DIN, tolerance $\pm 1/10$ x $(0.3 + 0.005$ x t), operating temperature $-196+600$ °C
Tolerances thermocouple (IEC 60584)	Type J tolerance class 1 = -40375 °C \pm 1.5 °C, 375750 °C \pm 0.004 x t Type K and N tolerance class 1 = -40375 °C \pm 1.5 °C, 3751000 °C \pm 0.004 x t
Temperature range Pt 100	-200+550 °C, depending on housing and thermowell materials
Temperature range thermocouple	-200+1200 °C, depending on thermocouple type and thermowell materials
Approvals	ATEX, IECEx, EAC Ex, EAC EMC, METROLOGICAL PATTERN APPROVAL
Quality certificate	ISO 9001:2015 and ISO 14001:2015 issued by DNV
IP rating	IP65, higher IP rating on request

Drawing



Product code key



W-A-22-EXD-500/1.4404-4-A-CB

Pt100 resistance thermometer for 4 wire measurement, Pt100 with accuracy class A, immersible sensor type, 22 mm diameter for sensor element, ATEX compatible housing, without solid tip, sensor length 500 mm, materials AlSI316L/EN1.4404, with ceramic block for cable connection.

Installation examples



EPIC® SENSORS T-K / T-AK / T-AKK Immersible thermocouple sensor

Features

- similar to DIN 43733
- temperature range -200...+1600 °C
- thermocouple as sensing element
- thermocouple accuracy class 1 as standard delivery
- ceramic thermowell with C610 or C799 as typical material, other materials on request
- ceramic C610 and C799 are gas-tight materials
- typical neckpipe materials AISI304/316L
- thermo-cement filling in between neckpipe and ceramic
- installation recommendation with weldable flange, adjustable flange or with gas tight compression fitting
- tailored solutions according to customer specific needs
- ATEX and IECEx compatible Ex i versions available
- 3D step models available on request.

Typical applications

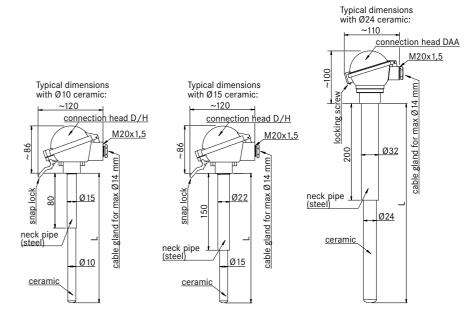
- very high temperature applications
- · energy and power plant technology
- process industry
- chemical industry
- machinery and vessel construction
- manufacturing industry.



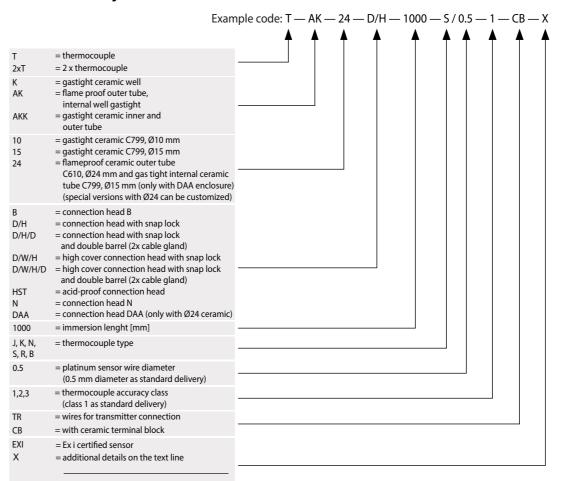
Technical data

Thermowell material	Ceramic C610 max. temperature +1500 °C, gas-tight, medium to good thermal shock resistance Ceramic C799 max. temperature +1600 °C, gas-tight, medium thermal shock resistance Other materials on request
Tolerances thermocouple (IEC 60584)	Type J tolerance class 1 = -40+375 °C \pm 1.5 °C, +375+750 °C +/- 0.004 x t Type K and N tolerance class 1 = -40+375 °C \pm 1.5 °C, +3751000 °C \pm 0.004 x t Type R and S tolerance class 1 = 0+1100 °C \pm 1 °C, 11001600 °C \pm [1+0.003(t-1100)] °C
Temperature range	-200+1700 °C, depending on thermocouple type, thermowell material and neck pipe length
Approvals	ATEX, IECEx, EAC EMC, METROLOGICAL PATTERN APPROVAL
Quality certificate	ISO 9001:2015 and ISO 14001:2015 issued by DNV
IP rating	IP65, higher IP rating on request

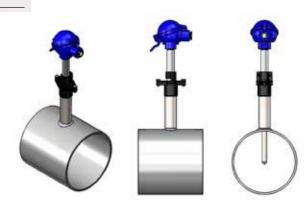
Drawing



Product code key



Installation examples



EPIC® SENSORS T-M-303 / W-M-303 or T-M-302 / W-M-302 Mineral insulated thermocouple or resistance sensor with cable

Features

- according to DIN 43721
- temperature range -200...+1200 °C
- Pt 100 or thermocouple as sensing element
- AISI 316L or INCONEL 600 as standard delivery material, other materials on request
- · Pt 100 accuracy class A as standard delivery
- thermocouple accuracy class 1 as standard delivery
- MI cable structured sensor element
- bendable
- vibration proof
- ATEX and IECEx compatible Ex e and Ex i versions available
- 3D step models available on request.

Typical applications

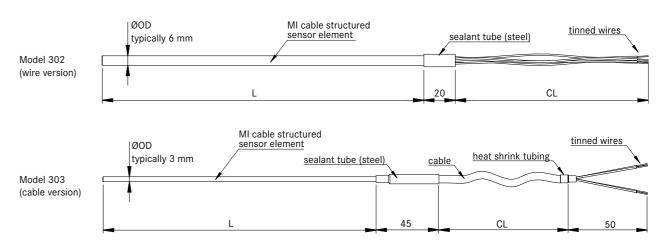
- energy and power plant technology
- process industry
- chemical industry
- machinery and vessel construction
- manufacturing industry.



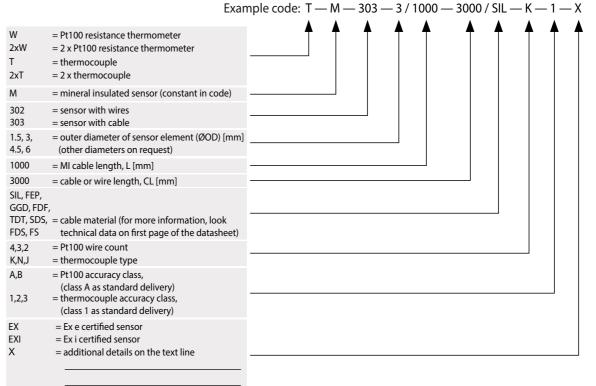
Technical data

Materials	AISI 316L, max. temperature +550 °C, temporarily +600 °C, INCONEL 600, max. temperature +1100 °C, temporarily +1200 °C Other materials on request (Note. max. safe temperature +100 °C for the sealant tube in cable to sensor element transition)
Wire materials	FEP wire insulation/no jacket, max. +205 °C
Cable materials	SIL = silicone, max. +180 °C FEP = fluoropolymer, max. +205 °C GGD = glass silk cable/metal braid jacket, max. +350 °C FDF = FEP wire insulation/braid shield/FEP jacket, max. +205 °C SDS = silicone wire insulation/braid shield/silicone jacket, only available as 2 wire cable, max. +180 °C TDT = fluoropolymer wire insulation/braid shield/fluoropolymer jacket, max. +205 °C FDS = FEP wire insulation/braid shield/silicone jacket, max. +180 °C FS = FEP wire insulation/silicone jacket, max. +180 °C (Note. max. safe temperature +100 °C for the sealant tube in cable to sensor element transition)
Tolerances Pt100 (IEC 60751)	A tolerance $\pm 0.15 + 0.002 \times t$, operating temperature $-100+450 ^{\circ}\text{C}$ B tolerance $\pm 0.3 + 0.005 \times t$, operating temperature $-196+600 ^{\circ}\text{C}$ B 1/3 DIN, tolerance $\pm 1/3 \times (0.3 + 0.005 \times t)$, operating temperature $-196+600 ^{\circ}\text{C}$ B 1/10 DIN, tolerance $\pm 1/10 \times (0.3 + 0.005 \times t)$, operating temperature $-196+600 ^{\circ}\text{C}$
Tolerances thermocouple (IEC 60584)	Type J tolerance class 1 = -40375 °C \pm 1.5 °C, 375750 °C \pm 0.004 x t Type K and N tolerance class 1 = -40375 °C \pm 1.5 °C, 3751000 °C \pm 0.004 x t
Temperature range Pt100	-200+550 °C, depending on sensor element and cable material (Note. max. safe temperature +100 °C for the sealant tube in cable to sensor element transition)
Temperature range thermocouple	-200+1200 °C, depending on thermocouple type and other sensor materials (Note. maximum safe temperature +100 °C for the sealant tube in cable to sensor element transition)
Approvals	ATEX, IECEx, EAC Ex, METROLOGICAL PATTERN APPROVAL
Quality certificate	ISO 9001:2015 and ISO 14001:2015 issued by DNV
IP rating	IP65, higher IP rating on request

Drawing



Product code key



Installation examples



EPIC® SENSORS T-M-313 or T-M-314


Mineral insulated thermocouple insert with connector

Features

- according to DIN 43721
- temperature range -200...+1200 °C
- thermocouple as sensing element
- thermocouple accuracy class 1 as standard delivery
- available with standard STD or mini-plug
- AISI 316L and INCONEL 600 as standard materials, other materials on request
- MI cable structured sensor element
- bendable
- vibration proof
- tailored solutions according to customer specific needs
- ATEX and IECEx compatible Ex i versions available
- 3D step models available on request.

Typical applications

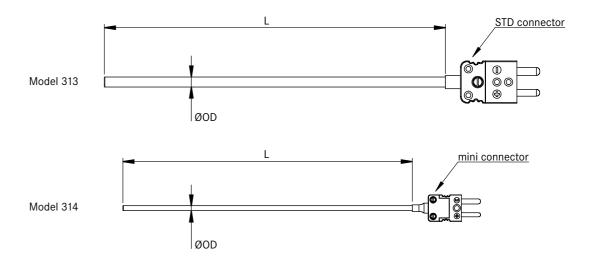
- energy and power plant technology
- process industry
- chemical industry
- machinery and vessel construction
- manufacturing industry.



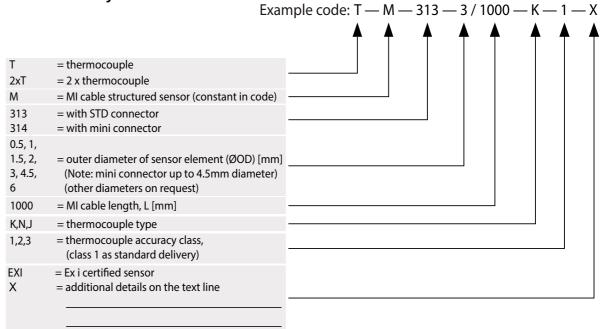
Technical data

Materials	AISI 316L, maximum temperature +550 °C, temporarily +600 °C, INCONEL 600, maximum temperature +1100 °C, temporarily +1200 °C Other materials on request
Connectors	Construction "313" = connector with round pins, STD Construction "314" = connector with flat pins, mini (Note: maximum safe temperature for connector +180 °C, unless other wise specified)
Diameter	0.5 / 1.0 / 1.5 / 2.0 / 3.0 / 4.5 / 6.0 mm (Note: mini connector up to 4.5 mm element diameter)
Color	According to EN 60584
Tolerances thermocouple (IEC 60584)	Type J tolerance class 1 = -40375 °C \pm 1.5 °C, 375750 °C \pm 0.004 x t Type K and N tolerance class 1 = -40375 °C \pm 1.5 °C, 3751000 °C \pm 0.004 x t
Temperature range thermocouple	-200+1200 °C, depending on thermocouple type and sensor element material
Approvals	ATEX, IECEx, METROLOGICAL PATTERN APPROVAL
Quality certificate	ISO 9001:2015 and ISO 14001:2015 issued by DNV


Drawing



Product code key



Installation examples



EPIC® SENSORS T-M-N / W-M-N


Mineral insulated insert with connection head

Features

- according to DIN 43721
- temperature range -200...+1200 °C
- AISI 316L or INCONEL 600 as standard delivery material, other materials on request
- Pt100 or thermocouple as sensing element
- · Pt100 accuracy class A as standard delivery
- thermocouple accuracy class 1 as standard delivery
- MI cable structured sensor element
- bendable
- vibration proof
- typically used with compression fitting
- adjustable immersion length can be achieved
- tailored solutions according to customer specific needs
- ATEX and IECEx compatible Ex db and Ex i versions available
- 3D step models available on request.

Typical applications

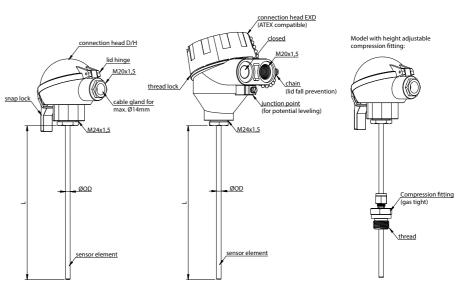
- energy and power plant technology
- process industry
- chemical industry
- machinery and vessel construction
- manufacturing industry.

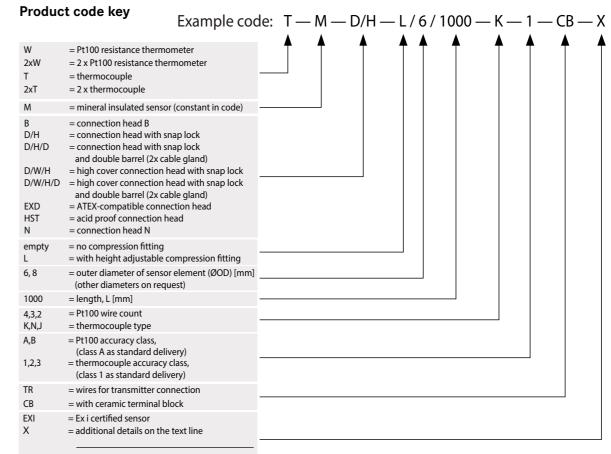


Technical data

Materials	AISI 316L, maximum temperature +550 °C, temporarily +600 °C, INCONEL 600, maximum temperature +1100 °C, temporarily +1200 °C Other materials on request
Tolerances Pt100 (IEC 60751)	A tolerance $\pm 0.15 + 0.002$ x t, operating temperature -100+450 °C B tolerance $\pm 0.3 + 0.005$ x t, operating temperature -196+600 °C B 1/3 DIN, tolerance $\pm 1/3$ x $(0.3 + 0.005$ x t), operating temperature -196+600 °C B 1/10 DIN, tolerance $\pm 1/10$ x $(0.3 + 0.005$ x t), operating temperature -196+600 °C
Tolerances thermocouple (IEC 60584)	Type J tolerance class 1 = -40375 °C \pm 1.5 °C, 375750 °C \pm 0.004 x t Type K and N tolerance class 1 = -40375 °C \pm 1.5 °C, 3751000 °C \pm 0.004 x t
Temperature range Pt 100	-200+550 °C, depending on sensor element material and length
Temperature range thermocouple	-200+1200 °C, depending on thermocouple type, sensor element material and length
Approvals	ATEX, IECEx, EAC Ex, EAC EMC, METROLOGICAL PATTERN APPROVAL
Quality certificate	ISO 9001:2015 and ISO 14001:2015 issued by DNV
IP rating	IP65, higher IP rating on request

Drawing

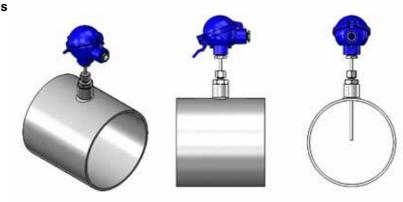




T-M-D/W/H-6/5000-N-1-TR

Thermocouple, mineral insulated sensor type with connection head D/W/H, no thread between the sensor element and connection head, no compression fitting in the sensor element, the sensor element's diameter is 6 mm and length 5000 mm, thermocouple type N with accuracy class 1, connection head suitable for mA current transmitter housing.

Installation examples



EPIC® SENSORS W-E-6-HST-S / W-E-6-HST-CLAMP

Acid proof temperature sensor for hygienic installation

Features

- temperature range -200...+550 °C
- shaped for hygienic installations
- neck pipe for heat source clearance
- all parts made of acid proof steel
- Pt 100 as sensing element
- Pt 100 accuracy class A as standard delivery
- mounting by weldable ball flange or with tri-clamp fitting
- thermowell material according to the application
- MI cable structured inner element
- inner element replaceable on the fly
- vibration proof
- tailored solutions according to customer specific needs
- ATEX and IECEx compatible Ex i versions available
- 3D step models available on request.

Typical applications

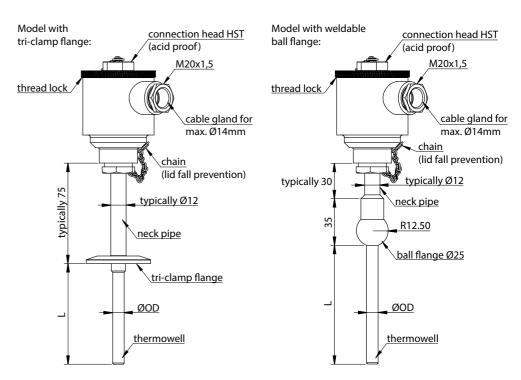
- food industry
- pharmaceutical industry
- chemical industry
- process industry
- energy and power plant technology
- machinery and vessel construction
- manufacturing industry.



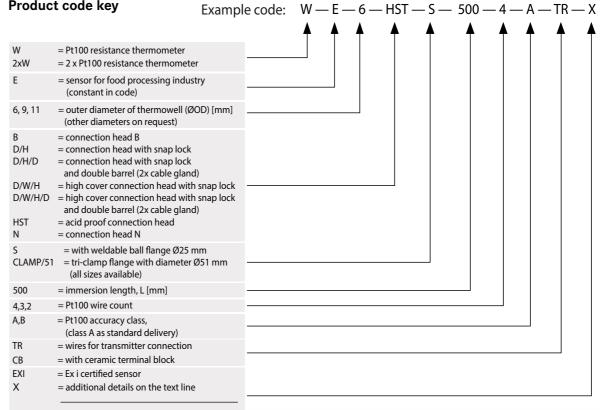
Technical data

Materials	AISI 316 L, max. temperature +550 °C, temporarily +600 °C, other materials on request
Tolerances Pt100 (IEC 60751)	A tolerance $\pm 0.15 + 0.002 \times t$, operating temperature $-100+450 ^{\circ}\text{C}$ B tolerance $\pm 0.3 + 0.005 \times t$, operating temperature $-196+600 ^{\circ}\text{C}$ B 1/3 DIN, tolerance $\pm 1/3 \times (0.3 + 0.005 \times t)$, operating temperature $-196+600 ^{\circ}\text{C}$ B 1/10 DIN, tolerance $\pm 1/10 \times (0.3 + 0.005 \times t)$, operating temperature $-196+600 ^{\circ}\text{C}$
Temperature range Pt100	-200+550 °C, depending on materials and neck pipe length
Approvals	ATEX, IECEx, EAC EMC, METROLOGICAL PATTERN APPROVAL
Quality certificate	ISO 9001:2015 and ISO 14001:2015 issued by DNV
IP rating	IP65, higher IP rating on request

Drawing



Product code key



Installation examples







EPIC® SENSORS T-RO / W-RO

Pipe surface temperature sensor

Features

- temperature range -200...+550 °C
- fitting for pipes or other cylindrical shapes
- on request, the fitting can be welded on the sensor element at the factory
- sensor without welded fitting will meet the ATEX, IECEx and EAC Ex (Ex e) requirements
- fitting can be supplied as separate item
- Pt 100 or thermocouple as sensing element
- Pt 100 accuracy class A as standard delivery
- thermocouple accuracy class 1 as standard delivery
- AISI 316L as standard delivery material, other materials on request
- MI cable structured sensor element
- bendable
- vibration proof
- tailored solutions according to customer specific needs
- ATEX and IECEx compatible Ex i versions available
- 3D step models available on request.

Typical applications

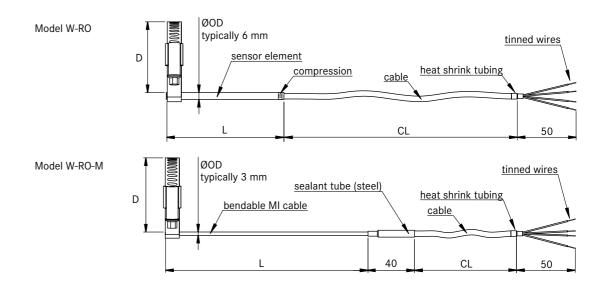
- · energy and power plant technology
- process industry
- chemical industry
- machinery and vessel construction
- manufacturing industry.



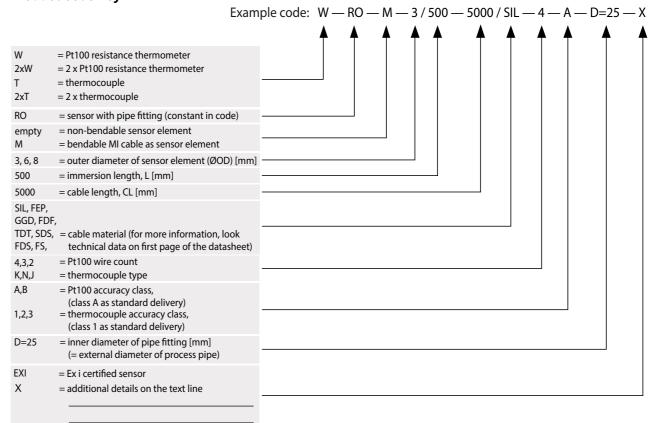
Technical data

Materials	AISI 316L, max. temperature +550 °C, temporarily +600 °C, other materials on request (Note. max. safe temperature +100 °C for the sealant tube in cable to sensor element transition)
Fittings available for pipe sizes	01000 mm, other sizes on request
Cable material	SIL = silicone, max. +180 °C FEP = fluoropolymer, max. +205 °C GGD = glass silk cable/metal braid jacket, max. +350 °C FDF = FEP wire insulation/braid shield/FEP jacket, max.+205 °C SDS = silicone wire insulation/braid shield/silicone jacket, only available as 2 wire cable, max. +180 °C TDT = fluoropolymer wire insulation/braid shield/fluoropolymer jacket, max. +205 °C FDS = FEP wire insulation/braid shield/silicone jacket, max. +180 °C FS = FEP wire insulation/silicone jacket, max. +180 °C (Note. max. safe temperature +100 °C for the sealant tube in cable to sensor element transition)
Tolerances Pt100 (IEC 60751)	A tolerance $\pm 0.15 + 0.002$ x t, operating temperature $-100+450$ °C B tolerance $\pm 0.3 + 0.005$ x t, operating temperature $-196+600$ °C B 1/3 DIN, tolerance $\pm 1/3$ x (0.3 + 0.005 x t), operating temperature $-196+600$ °C B 1/10 DIN, tolerance $\pm 1/10$ x (0.3 + 0.005 x t), operating temperature $-196+600$ °C
Tolerances thermocouple (IEC 60584)	Type J tolerance class 1 = -40375 °C±1.5 °C, 375750 °C±0.004 x t Type K and N tolerance class 1 = -40375 °C±1.5 °C, 3751000 °C±0.004 x t
Temperature range Pt100	Model W-RO: -200+350 °C, depending on materials and sensor element length, Model W-RO-M: -200+550 °C, depending on materials and MI element length. (Note. max. safe temperature +100 °C for the sealant tube in cable to sensor element transition)
Temperature range thermocouple	Model T-RO: -200+350 °C, depending on thermocouple type, materials and sensor element length, Model T-RO-M: -200+550 °C, depending on thermocouple type, materials and MI element length. (Note. max. safe temperature +100 °C for the sealant tube in cable to sensor element transition)
Approvals	ATEX, IECEx and EAC Ex (Ex e) with remarks (see features), METROLOGICAL PATTERN APPROVAL
Quality certificate	ISO 9001:2015 and ISO 14001:2015 issued by DNV

Drawing

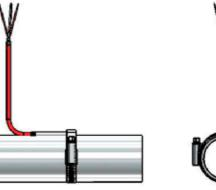


Product code key



Installation examples







EPIC® SENSORS T-M-P / W-M-P or T-P / W-P Surface temperature sensor

Features

- temperature range -200...+550 °C
- fitting for plane surfaces
- fitting can be welded to sensor element at factory
- sensors with withou a welded fitting, meet the ATEX, IECEx and EAC Ex (Ex e) requirements
- fitting can be supplied as separate item
- installation typically with welding, bolt or steel ties
- Pt100 or thermocouple as sensing element
- AISI 316L as standard delivery material, other materials on request
- Pt 100 accuracy class A as standard delivery
- thermocouple accuracy class 1 as standard delivery
- MI cable structured
- · bendable sensor element
- vibration proof
- tailored solutions according to customer specific needs
- ATEX and IECEx compatible Ex i versions available
- 3D step models available on request.

Typical applications

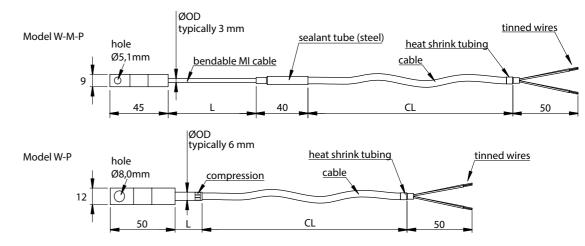
- energy and power plant technology
- process industry
- chemical industry
- machinery and vessel construction
- manufacturing industry.



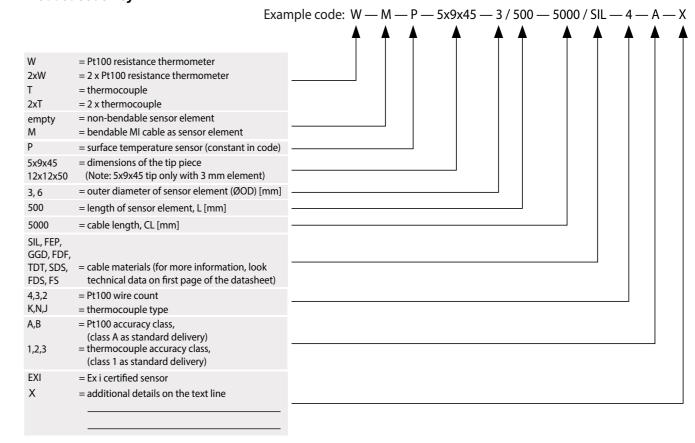
Technical data

Materials	AISI 316L, maximum temperature +550 °C, temporarily +600 °C, other materials on request (Note. max. safe temperature +100 °C for the sealant tube in cable to sensor element transition)
Cable materials	SIL = silicone, max. +180 °C FEP = fluoropolymer, max. +205 °C GGD = glass silk cable/metal braid jacket, max. +350 °C FDF = FEP wire insulation/braid shield/FEP jacket, max. +205 °C SDS = silicone wire insulation/braid shield/silicone jacket, only available as 2 wire cable, max. +180 °C TDT = fluoropolymer wire insulation/braid shield/fluoropolymer jacket, max. +205 °C FDS = FEP wire insulation/braid shield/silicone jacket, max. +180 °C FS = FEP wire insulation/silicone jacket, max. +180 °C (Note. max. safe temperature +100 °C for the sealant tube in cable to sensor element transition)
Dimensions	5x9x45 (WxHxL) (hole Ø5.1 mm), 12x12x50 (WxHxL) (hole Ø8.0 mm), other dimensions on request
Tolerances Pt100 (IEC 60751)	A tolerance $\pm 0.5 + 0.002$ x t, operating temperature -100+450 °C B tolerance $\pm 0.3 + 0.005$ x t, operating temperature -196+600 °C B 1/3 DIN, tolerance $\pm 1/3$ x $(0.3 + 0.005$ x t), operating temperature -196+600 °C B 1/10 DIN, tolerance $\pm 1/10$ x $(0.3 + 0.005$ x t), operating temperature -196+600 °C
Tolerances thermocouple (IEC 60584)	Type J tolerance class 1 = -40375 °C \pm 1.5 °C, 375750 °C \pm 0.004 x t Type K and N tolerance class 1 = -40375 °C \pm 1.5 °C, 3751000 °C \pm 0.004 x t
Temperature range Pt 100	Model W-P: -200+350 °C, depending on materials and sensor element length, Model W-M-P: -200+500 °C, depending on materials and MI element length. (Note. max. safe temperature +100 °C for the sealant tube in cable to sensor element transition)
Temperature range thermocouple	Model T-P: -200+350 °C, depending on thermocouple type, materials and sensor element length, Model T-M-P: -200+550 °C, depending on thermocouple type, materials and MI element length. (Note. max. safe temperature +100 °C for the sealant tube in cable to sensor element transition)
Approvals	ATEX, IECEx and EAC Ex (Ex e) with remarks (see features), METROLOGICAL PATTERN APPROVAL
Quality certificate	ISO 9001:2015 and ISO 14001:2015 issued by DNV

Drawing




Product code key



W-M-P-5x9x45-3/50-15000/GGD-4-A

Pt100 resistance thermometer for 4-wire measurement, surface temperature sensor with bendable MI-structure, sensor element with diameter of Ø3 mm, tip piece dimensions 5x9x45 mm, delivered with 15 meter glass silk cable, maximum temperature +350°C.

Installation examples



43

EPIC® SENSORS T-CABLE / W-CABLE

Temperature sensor with cable

Features

- temperature range -200...+350 °C
- Pt 100 or thermocouple as sensing element
- AISI 316L as standard delivery material, other materials on request
- Pt 100 accuracy class A as standard delivery
- thermocouple accuracy class 1 as standard delivery
- ATEX and IECEx compatible Ex e and Ex i versions available
- tailored solutions according to customer specific needs
- 3D step models available on request.

Typical applications

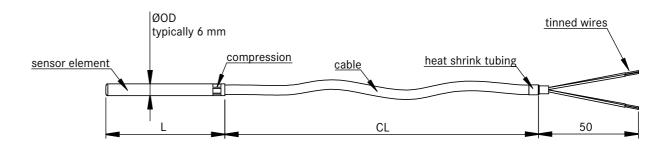
- energy and power plant technology
- process industry
- chemical industry
- machinery and vessel construction
- manufacturing industry.



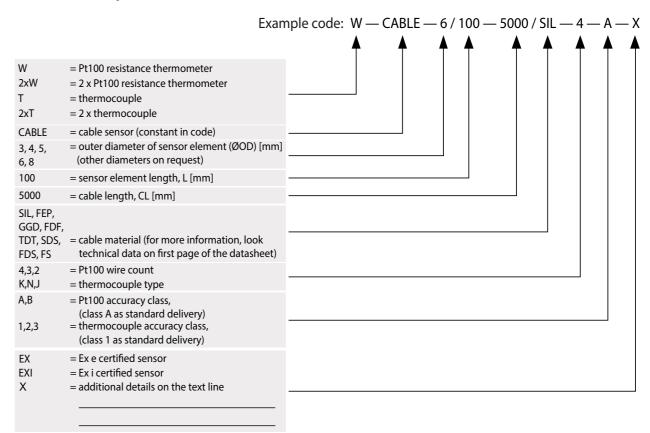
Technical data

Materials	AISI 316L, maximum temperature +300 °C, temporarily +350 °C, other materials on request
Diameter	3, 4, 5, 6, 8 mm, other diameters on request
Cable materials	SIL = silicone, max. +180 °C FEP = fluoropolymer, max. +205 °C GGD = glass silk cable/metal braid jacket, max. +350 °C FDF = FEP wire insulation/braid shield/FEP jacket, max. +205 °C SDS = silicone wire insulation/braid shield/silicone jacket, only available as 2 wire cable, max. +180 °C TDT = fluoropolymer wire insulation/braid shield/fluoropolymer jacket, max. +205 °C FDS = FEP wire insulation/braid shield/silicone jacket, max. +180 °C FS = FEP wire insulation/silicone jacket, max. +180 °C
Tolerances Pt100 (IEC 60751)	A tolerance $\pm 0.15 + 0.002$ x t, operating temperature -100+450 °C B tolerance $\pm 0.3 + 0.005$ x t, operating temperature -196+600 °C B 1/3 DIN, tolerance $\pm 1/3$ x (0.3 + 0.005 x t), operating temperature -196+600 °C B 1/10 DIN, tolerance $\pm 1/10$ x (0.3 + 0.005 x t), operating temperature -196+600 °C
Tolerances thermocouple (IEC 60584)	Type J tolerance class 1 = -40375 °C \pm 1.5 °C, 375750 °C \pm 0.004 x t Type K and N tolerance class 1 = -40375 °C \pm 1.5 °C, 3751000 °C \pm 0.004 x t
Temperature range Pt100	-200+350 °C, depending on cable material
Temperature range thermocouple	-200+350 °C, depending on thermocouple type and cable material
Approvals	ATEX, IECEx, EAC Ex, METROLOGICAL PATTERN APPROVAL
Quality certificate	ISO 9001:2015 and ISO 14001:2015 issued by DNV

Drawing



Product code key



Installation examples



EPIC® SENSORS T-BAJO / W-BAJO Bayonet temperature sensor

Features

- temperature range -200...+300 °C
- quick installation due to bayonet connection
- spring-loaded
- suitable for bearings
- vibration proof
- IP56 or higher (GGD glass silk cable version excluded)
- AISI 316L as standard delivery material, other materials on request
- Pt 100 or thermocouple as sensing element
- Pt 100 accuracy class A as standard delivery
- thermocouple accuracy class 1 as standard delivery
- ATEX and IECEx compatible Ex e and Ex i versions available
- tailored solutions according to customer specific needs
- 3D step models available on request.

Typical applications

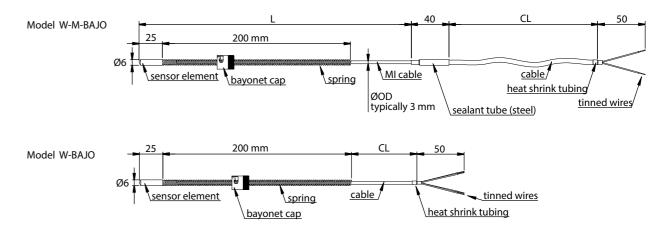
- energy and power plant technology
- process industry
- chemical industry
- machinery and vessel construction
- manufacturing industry.



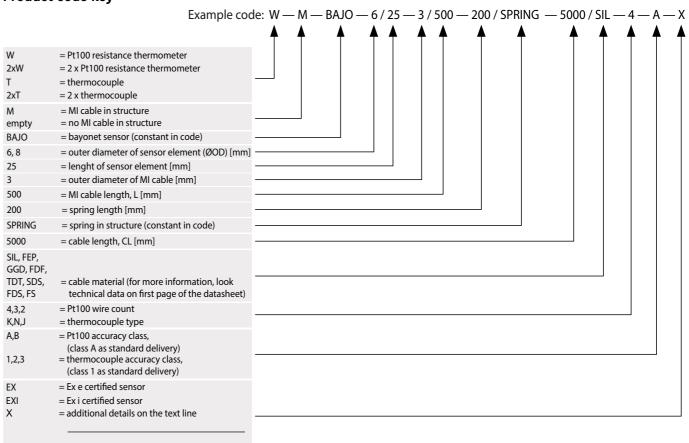
Technical data

Materials	AISI 316L, max. temperature +250 °C, temporarily +300 °C, other materials on request
Sensor diameter	6 or 8mm, other diameters on request
Bayonet cap diameter	12.2 mm, other diameters on request
Cable material	SIL = silicone, max. +180 °C FEP = fluoropolymer, max. +205 °C GGD = glass silk cable/metal braid jacket, max. +350 °C FDF = FEP wire insulation/braid shield/FEP jacket, max. +205 °C SDS = silicone wire insulation/braid shield/silicone jacket, only available as 2 wire cable, max. +180 °C TDT = fluoropolymer wire insulation/braid shield/fluoropolymer jacket, max. +205 °C FDS = FEP wire insulation/braid shield/silicone jacket, max. +180 °C FS = FEP wire insulation/silicone jacket, max. +180 °C
IP rating	IP56, higher IP rating on request IP20 for GGD glass silk cable version
Tolerances Pt100 (IEC 60751)	A tolerance $\pm 0.15 + 0.002 \times t$, operating temperature $-100+450$ °C B tolerance $\pm 0.3 + 0.005 \times t$, operating temperature $-196+600$ °C B 1/3 DIN, tolerance $\pm 1/3 \times (0.3 + 0.005 \times t)$, operating temperature $-196+600$ °C B 1/10 DIN, tolerance $\pm 1/10 \times (0.3 + 0.005 \times t)$, operating temperature $-196+600$ °C
Tolerances thermocouple (IEC 60584)	Type J tolerance class 1 = -40375 °C \pm 1.5 °C, 375750 °C \pm 0.004 x t Type K and N tolerance class 1 = -40375 °C \pm 1.5 °C, 3751000 °C \pm 0.004 x t
Temperature range Pt 100	Model W-BAJO: -200+260 °C, depending on materials, Model W-M-BAJO: -200+300 °C, depending on materials and MI element length.
Temperature range thermocouple	Model T-BAJO: -200+260 °C, depending on thermocouple type and materials, Model T-M-BAJO: -200+300 °C, depending on thermocouple type, materials and MI element length.
Approvals	ATEX, IECEx, EAC Ex (Ex e), METROLOGICAL PATTERN APPROVAL
Quality certificate	ISO 9001:2015 and ISO 14001:2015 issued by DNV

Drawing

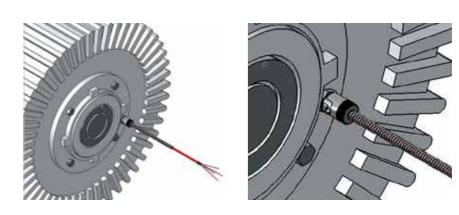


Product code key



W-BAJO-6/25-200/SPRING-2000/FDF-4-A-X
Pt 100 resistance thermometer for 4 wire measurement with accuracy class A, bayonet sensor without MI cable, sensor element with diameter 6 mm and tip length 25 mm, spring length 200 mm, delivered with 2 meters long FEP insulated and shielded cable, for cable maximum temperature +205°C. X stands for additional details and customizations in product according to customer specific needs.

Installation example



EPIC® SENSORS T-MAGN / W-MAGN

Magnetic temperature sensor

Features

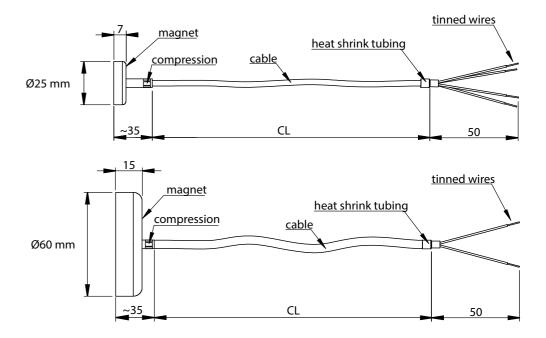
- temperature range -50...+350 °C
- quick installation
- Pt100 or thermocouple as sensing element
- Pt 100 accuracy class A as standard delivery
- thermocouple accuracy class 1 as standard delivery
- AISI 316L as standard delivery material, other materials on request
- tailored solutions according to customer specific needs
- ATEX and IECEx compatible Ex i versions available
- 3D step models available on request.

Typical applications

- energy and power plant technology
- process industry
- chemical industry
- machinery and vessel construction
- manufacturing industry.



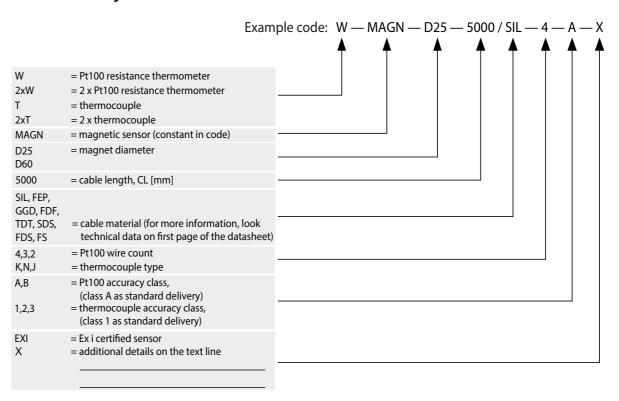
Drawing



Technical data

Materials	AISI 316L, max. temperature +250 °C, temporarily +350 °C, other materials on request
Dimensions	Small magnet, external Ø25 mm / height 7 mm, other dimensions on request Large magnet, external Ø60 mm / height 15 mm, other dimensions on request
Cable materials	SIL = silicone, max. +180 °C FEP = fluoropolymer, max. +205 °C GGD = glass silk cable/metal braid jacket, max. +350 °C FDF = FEP wire insulation/braid shield/FEP jacket, max. +205 °C SDS = silicone wire insulation/braid shield/silicone jacket, only available as 2 wire cable, max. +180 °C TDT = fluoropolymer wire insulation/braid shield/fluoropolymer jacket, max. +205 °C FDS = FEP wire insulation/braid shield/silicone jacket, max. +180 °C FS = FEP wire insulation/silicone jacket, max. +180 °C
Tolerances Pt100 (IEC 60751)	A tolerance $\pm 0.15 + 0.002$ x t, operating temperature -100+450 °C B tolerance $\pm 0.3 + 0.005$ x t, operating temperature -196+600 °C B 1/3 DIN, tolerance $\pm 1/3$ x (0.3 + 0.005 x t), operating temperature -196+600 °C B 1/10 DIN, tolerance $\pm 1/10$ x (0.3 + 0.005 x t), operating temperature -196+600 °C
Tolerances thermocouple (IEC 60584)	Type J tolerance class 1 = -40375 °C ±1.5 °C, 375750 °C ±0.004 x t Type K and N tolerance class 1 = -40375 °C ±.5 °C, 3751000 °C ±0.004 x t
Temperature range Pt100	-50+350 °C for large magnet, depending on cable material -50+200 °C for small magnet, depending on cable material
Temperature range thermocouple	-50+350 °C for large magnet, depending on cable material -50+200 °C for small magnet, depending on cable material
Approvals	ATEX, IECEx, METROLOGICAL PATTERN APPROVAL
Quality certificate	ISO 9001:2015 and ISO 14001:2015 issued by DNV

Product code key



EPIC® SENSORS T-106 / W-106 Temperature sensor for food industry

Features

- temperature range -200...+300 °C
- sharp tip
- handle
- Pt 100 resistance thermometer as sensing element
- Pt 100 accuracy class A as standard delivery
- AISI 316L as standard delivery material, other materials on request
- tailored solutions according to customer specific needs
- 3D step models available on request.

Typical applications

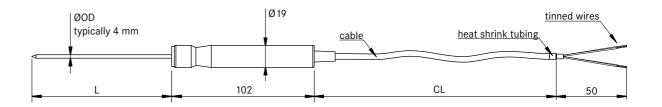
- food industry
- chemical industry.



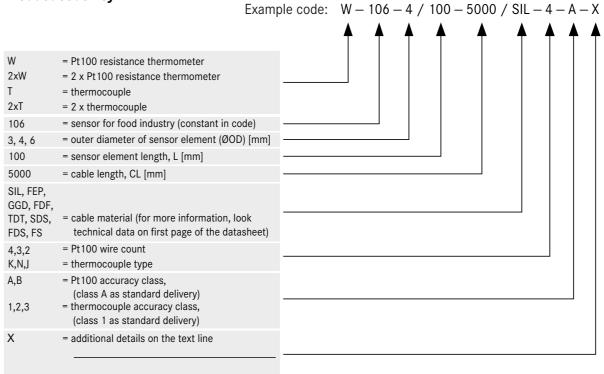
Technical data

Materials	AISI 316L, maximum temperature +250 °C, temporarily +300 °C, other materials on request (Note: plastic covered handle max. temperature +110 °C)
Tip diameter	3, 4 or 6 mm, other diameters and tip shapes on request
Handle material	Plastics as standard delivery material, maximum temperature + 110 °C Available also in acid proof stainless steel
Cable material	SIL = silicone, max. +180 °C FEP = fluoropolymer, max. +205 °C GGD = glass silk cable/metal braid jacket, max. +350 °C FDF = FEP wire insulation/braid shield/FEP jacket, max. +205 °C SDS = silicone wire insulation/braid shield/silicone jacket, only available as 2 wire cable, max. +180 °C TDT = fluoropolymer wire insulation/braid shield/fluoropolymer jacket, max. +205 °C FDS = FEP wire insulation/braid shield/silicone jacket, max. +180 °C FS = FEP wire insulation/silicone jacket, max. +180 °C
Tolerances Pt100 (IEC 60751)	A tolerance $\pm 0.15 + 0.002$ x t, operating temperature -100+450 °C B tolerance $\pm 0.3 + 0.005$ x t, operating temperature -196+600 °C B 1/3 DIN, tolerance $\pm 1/3$ x (0.3 + 0.005 x t), operating temperature -196+600 °C B 1/10 DIN, tolerance $\pm 1/10$ x (0.3 + 0.005 x t), operating temperature -196+600 °C
Tolerances thermocouple (IEC 60584)	Type J tolerance class 1 = -40375 °C \pm 1.5 °C, 375750 °C \pm 0.004 x t Type K and N tolerance class 1 = -40375 °C \pm 1.5 °C, 3751000 °C \pm 0.004 x t
Temperature range Pt 100	-200+300 °C, depending on material
Temperature range thermocouple	-200+300 °C, depending on thermocouple type and material
Approvals	METROLOGICAL PATTERN APPROVAL
Quality certificate	ISO 9001:2015 and ISO 14001:2015 issued by DNV

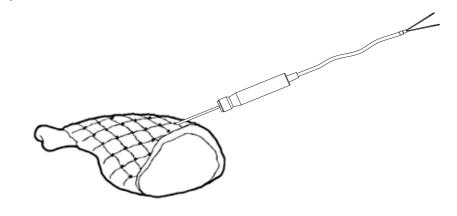
Drawing



Product code key



Installation example



EPIC® SENSORS T-BTD / W-BTD Bearing temperature sensor

Features

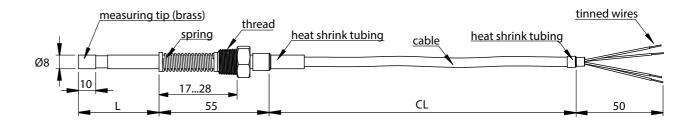
- temperature range -200...+300 °C
- · suitable for bearing temperature measurement
- flat tip
- spring-loaded screw for installation
- Pt 100 or thermocouple as sensing element
- Pt 100 accuracy class A as standard delivery
- thermocouple accuracy class 1 as standard delivery
- AISI 316L as standard delivery material, other materials on request
- brass tip as standard delivery material, other tip materials on request
- tailored solutions according to customer specific needs
- ATEX and IECEx compatible Ex i versions available
- 3D step models available on request.

Typical applications

- machinery
- motor manufacturing industry
- gear manufacturing industry.



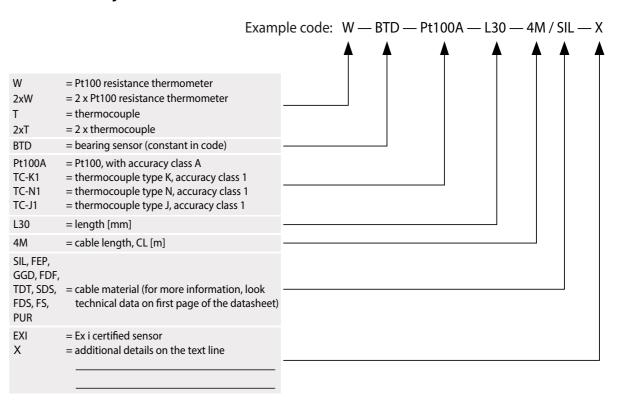
Drawing



Technical data

Materials	AISI 316L/brass tip, maximum temperature +250 °C, temporarily +300 °C, other materials on request (Note: overall max. temperature according to the cable material)						
Tip diameter	8 mm, other diameters on request (Note: sensor tube is tapered from tip portion to reduce the heat conduction)						
Cable material	SIL = silicone, max. +180 °C FEP = fluoropolymer, max. +205 °C GGD = glass silk cable/metal braid jacket, max. +350 °C FDF = FEP wire insulation/braid shield/FEP jacket, max. +205 °C SDS = silicone wire insulation/braid shield/silicone jacket, only available as 2 wire cable, max. +180 °C TDT = fluoropolymer wire insulation/braid shield/fluoropolymer jacket, max. +205 °C FDS = FEP wire insulation/braid shield/silicone jacket, max. +180 °C FS = FEP wire insulation/silicone jacket, max. +180 °C PUR = polyurethane cable, extremely good oil resistance, max. +80 °C (Note: PUR cable available only for this sensor type)						
Thread	R3/8" as standard delivery,R1/2" as option, other threads on request						
Tolerances Pt100 (IEC 60751)	A tolerance $\pm 0.15 + 0.002$ x t, operating temperature -100+450 °C B tolerance $\pm 0.3 + 0.005$ x t, operating temperature -196+600 °C B 1/3 DIN, tolerance $\pm 1/3$ x (0.3 + 0.005 x t), operating temperature -196+600 °C B 1/10 DIN, tolerance $\pm 1/10$ x (0.3 + 0.005 x t), operating temperature -196+600 °C						
Tolerances thermocouple (IEC 60584)	Type J tolerance class 1 = -40375 °C \pm 1.5 °C, 375750 °C \pm 0.004 x t Type K and N tolerance class 1 = -40375 °C \pm 1.5 °C, 3751000 °C \pm 0.004 x t						
Temperature range Pt100	-200+300 °C, depending on cable material.						
Temperature range thermocouple	-40+250 °C, depending on thermocouple type and cable material						
Approvals	ATEX, IECEx, METROLOGICAL PATTERN APPROVAL						
Quality certificate	ISO 9001:2015 and ISO 14001:2015 issued by DNV						

Product code key



EPIC® SENSORS T-MP / W-MP or T-MPT / W-MPT Multi-point temperature sensor

Features

- temperature range -200...+1200 °C
- multi-point measurement
- Pt 100 or thermocouple as sensing element
- AISI 316L or INCONEL 600 as standard delivery material, other materials on request
- · available with a connection box
- Pt 100 accuracy class A as standard delivery
- thermocouple accuracy class 1 as standard delivery
- MI cable structured sensor elements
- bendable
- vibration proof structure
- Flexible armoured conduit version available
- changeable measurement elements
- tailored solutions according to customer specific needs
- ATEX and IECEx compatible Ex i versions available
- 3D step models available on request.

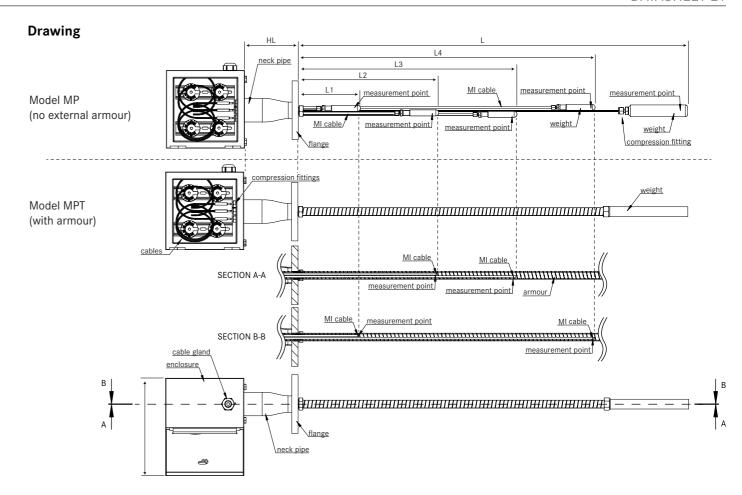
Typical applications

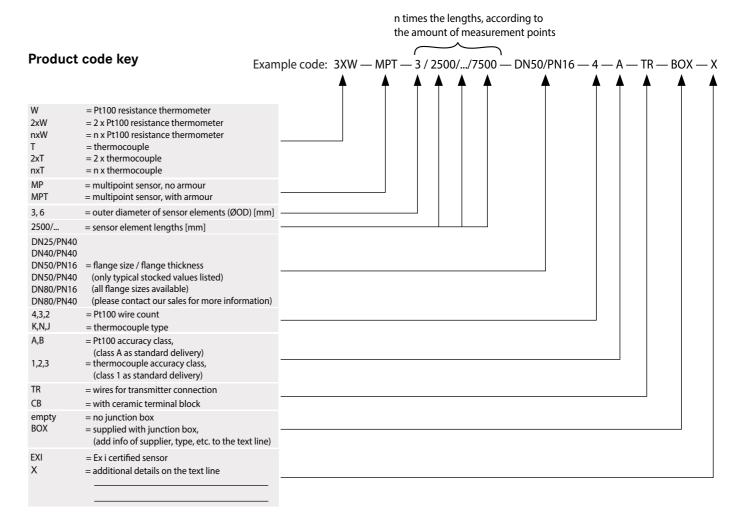
- energy and power plant technology
- process industry
- chemical industry
- machinery and vessel construction
- manufacturing industry.



Technical data

Materials	AISI 316L, maximum temperature +550 °C, temporarily +600 °C, INCONEL 600, max. temperature +1000 °C, temporarily +1200 °C, other materials on request						
Flange material	AISI 316L, max. temperature +550 °C, temporarily +600 °C, other flange materials on request						
Flange type	Flange type according to ANSI, EN 1092-1, other flange types on request						
Diameter of sensor elements	3 or 6 mm, other diameters on request						
Enclosure	Enclosure according to customer specific needs						
Cable material	SIL = silicone, max. +180 °C FEP = fluoropolymer, max. +205 °C GGD = glass silk cable/metal braid jacket, max. +350 °C FDF = FEP wire insulation/braid shield/FEP jacket, max. +205 °C SDS = silicone wire insulation/braid shield/silicone jacket, only available as 2 wire cable, max. +180 °C TDT = fluoropolymer wire insulation/braid shield/fluoropolymer jacket, max. +205 °C FDS = FEP wire insulation/braid shield/silicone jacket, max. +180 °C FS = FEP wire insulation/silicone jacket, max. +180 °C						
Tolerances Pt100 (IEC 60751)	A tolerance $\pm 0.15 + 0.002$ x t, operating temperature $-100+450$ °C B tolerance $\pm 0.3 + 0.005$ x t, operating temperature $-196+600$ °C B 1/3 DIN, tolerance $\pm 1/3$ x (0.3 + 0.005 x t), operating temperature $-196+600$ °C B 1/10 DIN, tolerance $\pm 1/10$ x (0.3 + 0.005 x t), operating temperature $-196+600$ °C						
Tolerances thermocouple (IEC 60584)	Type J tolerance class 1 = -40375 °C \pm 1.5 °C, 375750 °C \pm 0.004 x t Type K and N tolerance class 1 = -40375 °C \pm 1.5 °C, 3751000 °C \pm 0.004 x t						
Temperature range Pt 100	-200+550 °C, depending on materials						
Temperature range thermocouple	-200+1200 °C, depending on thermocouple type, neck pipe length and other materials						
Approvals	ATEX, IECEx, EAC EMC, METROLOGICAL PATTERN APPROVAL						
Quality certificate	ISO 9001:2015 and ISO 14001:2015 issued by DNV						





EPIC® SENSORS T-SCREW / W-SCREW

Threaded temperature sensor with cable

Features

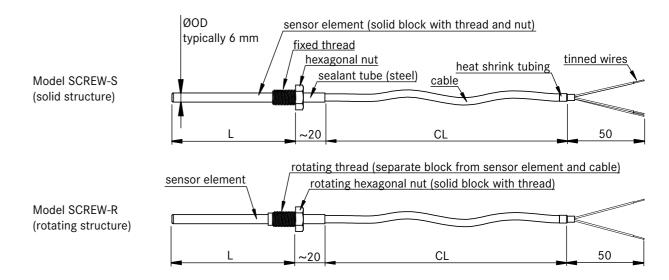
- temperature range -200...+300 °C
- Pt 100 or thermocouple as sensing element
- AISI 316L as standard delivery material, other materials on request
- Pt 100 accuracy class A as standard delivery
- thermocouple accuracy class 1 as standard delivery
- tailored solutions according to customer specific needs
- ATEX and IECEx compatible Ex i versions available
- 3D step models available on request.

Typical applications

- energy and power plant technology
- process industry
- chemical industry
- machinery and vessel construction
- manufacturing industry.

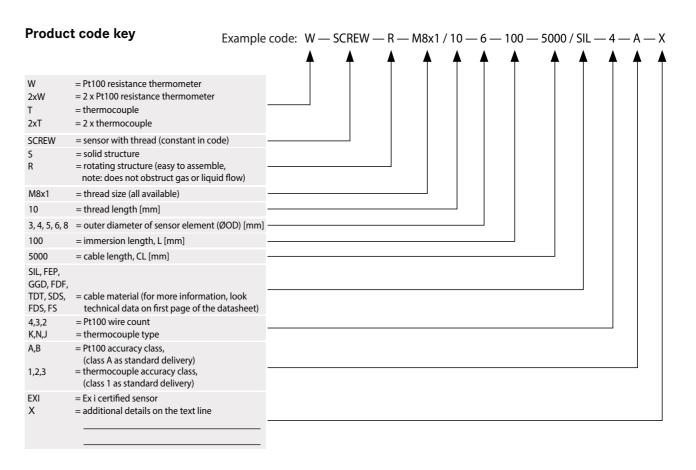


Drawing



Technical data

Materials	AISI 316L, maximum temperature +250 °C, temporarily +300 °C, other materials on request (Note: overall max. temperature according to the cable)						
Diameter	3, 4, 5, 6 or 8 mm, other diameters on request						
Thread size and length	According to request, all sizes and lengths available Note: minor diameter of thread cannot be < element diameter						
SIL = silicone, max. +180 °C FEP = fluoropolymer, max. +205 °C GGD = glass silk cable/metal braid jacket, max. +350 °C FDF = FEP wire insulation/braid shield/FEP jacket, max. +205 °C SDS = silicone wire insulation/braid shield/silicone jacket, only available as 2 wire ca TDT = fluoropolymer wire insulation/braid shield/fluoropolymer jacket, max. +205 °C FDS = FEP wire insulation/braid shield/silicone jacket, max. +180 °C FS = FEP wire insulation/silicone jacket, max. +180 °C							
Tolerances Pt100 (IEC 60751)	A tolerance $\pm 0.15 + 0.002$ x t, operating temperature $-100+450$ °C B tolerance $\pm 0.3 + 0.005$ x t, operating temperature $-196+600$ °C B 1/3 DIN, tolerance $\pm 1/3$ x (0.3 + 0005 x t), operating temperature $-196+600$ °C B 1/10 DIN, tolerance $\pm 1/10$ x (0.3 + 0.005 x t), operating temperature $-196+600$ °C						
Tolerances thermocouple (IEC 60584)	Type J tolerance class 1 = -40375 °C \pm 1.5 °C, 375750 °C \pm 0.004 x t Type K and N tolerance class 1 = -40375 °C \pm 1.5 °C, 3751000 °C \pm 0.004 x t						
Temperature range Pt 100	-200+300 °C, depending on material						
Temperature range thermocouple	-200+300 °C, depending on thermocouple type and material						
Approvals	ATEX, IECEx, METROLOGICAL PATTERN APPROVAL						
Quality certificate	ISO 9001:2015 and ISO 14001:2015 issued by DNV						



EPIC® SENSORS W-M-TRACE or 2x W-M-TRACE

Trace heating sensor

Features

- temperature range -60...+450 °C, temporarily +550 °C
- temperature range -40...+80 °C for standard delivery enclosure
- Pt 100 as sensing element
- Pt 100 accuracy class A as standard delivery
- 1 or 2 measurement points
- replaceable sensor elements
- AISI 316L as standard delivery material for the sensor elements, other materials on request
- components are available as ATEX compatible Ex e, however subsequent approval of the entity is required
- tailored solutions according to customer specific needs
- 3D step models available on request.

Typical applications

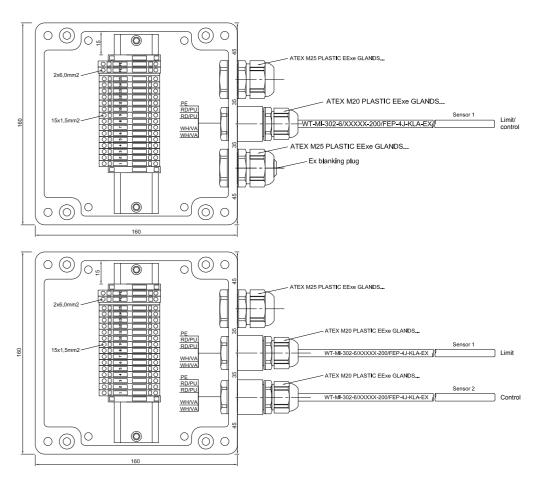
- energy and power plant technology
- process industry
- chemical industry
- machinery and vessel construction
- manufacturing industry.



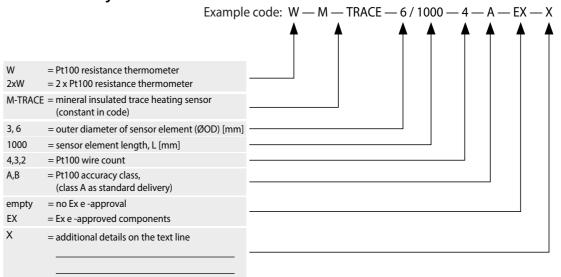
Technical data

Materials	AISI 316L, maximum temperature +450 °C, temporarily +550 °C, other materials on request						
Tolerances Pt100 (IEC 60751)	A tolerance $\pm 0.15 + 0.002 \times t$, operating temperature $-100+450 ^{\circ}\text{C}$ B tolerance $\pm 0.3 + 0.005 \times t$, operating temperature $-196+600 ^{\circ}\text{C}$ B 1/3 DIN, tolerance $\pm 1/3 \times (0.3 + 0.005 \times t)$, operating temperature $-196+600 ^{\circ}\text{C}$ B 1/10 DIN, tolerance $\pm 1/10 \times (0.3 + 0.005 \times t)$, operating temperature $-196+600 ^{\circ}\text{C}$						
Temperature range Pt 100	-60+450 °C, temporarily +550 °C						
Sensing element classification	II 2 GD Ex e T1-T6 Ex tD A21 IP66 T 60 °C T amb (max.) -40+125/550 °C						
Length	1000 or 2000 mm as standard delivery, other lengths on request						
Diameter	3 or 6 mm, other diameters on request						
Enclosure dimensions	160x160x90 mm (WxHxD)						
Enclosure material	Glass-reinforced polyester as standard delivery, other materials on request						
Enclosure classification	II 2 GD Ex e IIC T6 Gb (Ta = -65+40°C, +55°C, +60°C or +65°C) Ex e IIC T4 Gb (Ta = -65°C+90°C) Ex lb IIC T6 Gb (Ta = -65°C+40°C, +55°C, +60°C or +65°C) Ex lb IIC T4 Gb (Ta = -65°C+90°C) Ex tb IIIC T85°C Db (Ta = -65°C+40°C, +55°C, +60°C or +65°C) Ex tb IIIC T100°C Db (Ta = -65°C+90°C)						
Box temperature range	-40+80 °C						
Cable glands	Product with 2 sensing elements: 1 x cable gland, M25x1.5, for cable diameters 6-13 mm Product with 1 sensing element: 2 x cable gland, M25x1.5, for cable diameter 6-13 mm						
Approvals	Available with Ex e approved components, subsequent approval of the entity is required.						
Quality certificate	ISO 9001:2015 and ISO 14001:2015 issued by DNV						
IP rating	IP66 or IP67, other IP rating on request						


Drawing



Product code key



Installation example



EPIC® SENSORS T-SIL-PATCH / W-SIL-PATCH or 2xT-SIL-PATCH / 2xW-SIL-PATCH Silicone patch sensor

Features

- temperature range -40...+180 °C
- Pt 100 or thermocouple as sensing element
- Pt 100 accuracy class A as standard delivery
- thermocouple accuracy class 1 as standard delivery
- EMI shielded version available
- ELASTOSIL® RT 607 A/B silicone material
- aluminum tape on measuring surface as option
- tinned fine stranded copper wires
- supplied with cable or twisted wires
- tailored solutions according to customer specific needs
- 3D step models available on request.

Typical Applications

- energy and power plant technology
- process industry
- chemical industry
- machinery and vessel construction
- manufacturing industry.

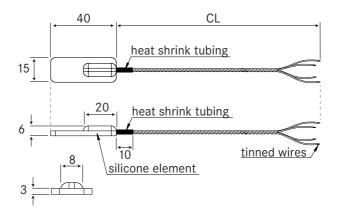


Technical data

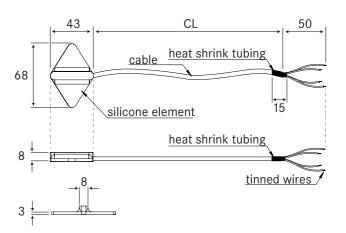
Tolerances Pt100 (IEC 60751)	A tolerance $\pm 0.15 + 0.002 \times t$, operating temperature $-100+450 ^{\circ}\text{C}$ B tolerance $\pm 0.3 + 0.005 \times t$, operating temperature $-196+600 ^{\circ}\text{C}$ B 1/3 DIN, tolerance $\pm 1/3 \times (0.3 + 0.005 \times t)$, operating temperature $-196+600 ^{\circ}\text{C}$ B 1/10 DIN, tolerance $\pm 1/10 \times (0.3 + 0.005 \times t)$, operating temperature $-196+600 ^{\circ}\text{C}$					
Tolerances thermocouple (IEC 60584)	Type J tolerance class 1 = -40 375 °C ±1,5 °C, 375750 °C ±0,004 x t Types K and N tolerance class 1 = -40375 °C ±1,5 °C, 3751000 °C ±0,004 x t					
Cable materials	SIL = silicone, max. +180 °C FEP = fluoropolymer, max. +205 °C GGD = glass silk cable/metal braid jacket, max. +350 °C FDF = FEP wire insulation/braid shield/FEP jacket, max. +205 °C SDS = silicone wire insulation/braid shield/silicone jacket, only available as 2 wire cable, max. +180 °C TDT = fluoropolymer wire insulation/braid shield/fluoropolymer jacket, max. +205 °C FDS = FEP wire insulation/braid shield/silicone jacket, max. +180 °C FS = FEP wire insulation/silicone jacket, max. +180 °C CON = no cable, individual single wires, FEP wire insulation, max. +205 °C					
Wire materials	2 wires = FEP insulated twisted wires 2x0,22/+205°C 3 wires = FEP insulated twisted wires 3x0,22/+205°C 4 wires = FEP insulated twisted wires 4x0,22/+205°C					
Temperature range	-40+180 °C (Note: range is for silicone sensor head, cable range according to selection)					
Approvals	METROLOGICAL PATTERN APPROVAL					
Quality certificate	ISO 9001:2015 and ISO 14001:2015 issued by DNV					
IP rating	IP65, higher IP rating on request					

Drawing

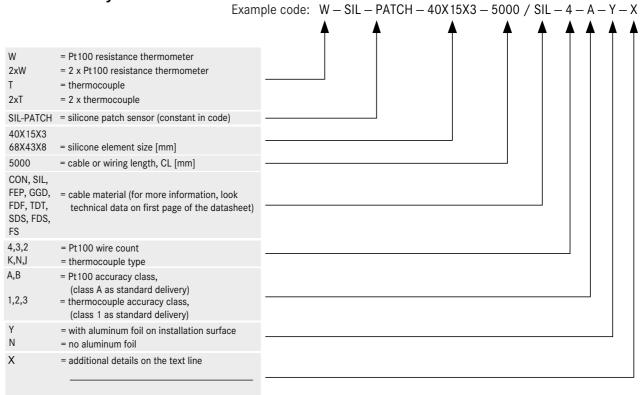
Small silicone element 40x15x3 mm



Large silicone element 68x43x8 mm



Product code key



Installation examples





EPIC® SENSORS nxT-MP-303

Mineral insulated temperature sensor for multipoint measurement

Features

- according to DIN 43721
- temperature range -200...+1200 °C
- AISI 316L or INCONEL 600 as standard delivery material, other materials on request
- customer specific lengths
- customer specific amount of measurement points
- MI cable structured sensor element
- depending on the customer application, the sensor element can be constructed as a bendable or nonbendable element
- vibration proof
- thermocouple as sensing element
- thermocouple accuracy class 1 as standard delivery
- EMI shielded version available
- 3D step models available on request.

Typical applications

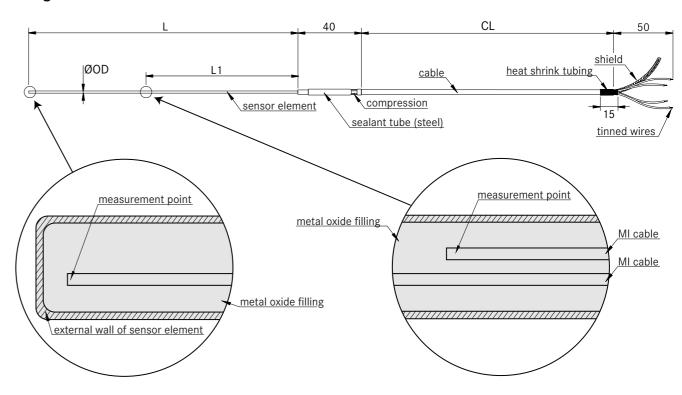
- steel industry, chill molds
- · energy and power plant technology
- process industry
- chemical industry
- machinery and vessel construction
- manufacturing industry.



Technical data

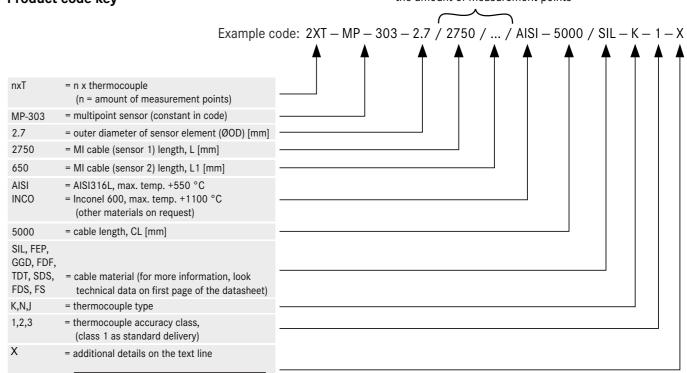
Materials	AISI 316L, maximum temperature +550 °C, temporarily +600 °C, INCONEL 600, maximum temperature +1100 °C, temporarily +1200 °C Other materials on request (Note. max. safe temperature +100 °C for the sealant tube in cable to sensor element transition)					
Tolerances thermocouple (IEC 60584)	Type J tolerance class 1 = -40 375 °C \pm 1,5 °C, 375750 °C \pm 0,004 x t Types K and N tolerance class 1 = -40375 °C \pm 1,5 °C, 3751000 °C \pm 0,004 x t					
Cable materials	SIL = silicone, max. +180 °C FEP = fluoropolymer, max. +205 °C GGD = glass silk cable/metal braid jacket, max. +350 °C FDF = FEP wire insulation/braid shield/FEP jacket, max. +205 °C SDS = silicone wire insulation/braid shield/silicone jacket, only available as 2 wire cable, max. +180 °C TDT = fluoropolymer wire insulation/braid shield/fluoropolymer jacket, max. +205 °C FDS = FEP wire insulation/braid shield/silicone jacket, max. +180 °C FS = FEP wire insulation/silicone jacket, max. +180 °C (Note. max. safe temperature +100 °C for the sealant tube in cable to sensor element transition)					
Temperature range	-200+1200 °C depending on thermocouple type and cable material (Note. max. safe temperature +100 °C for the sealant tube in cable to sensor element transition)					
Quality certificate	ISO 9001:2015 and ISO 14001:2015 issued by DNV					
IP rating	IP65, higher IP rating on request					

Drawing



Product code key

n times the lengths, according to the amount of measurement points




EPIC® SENSORS W-63 or 2xW-63 Autoclave temperature sensor with cable

Features

- temperature range -60...+180 °C
- suitable for autoclaves and steam chambers
- medical grade components
- material AISI316/AISI 316L
- Pt100, accuracy class A as standard delivery
- sensor type W-63 available with M12 connector (5 poles, 4 signal and 1 ground)
- EMI shielded cable
- 3D step models available on request.

Typical applications

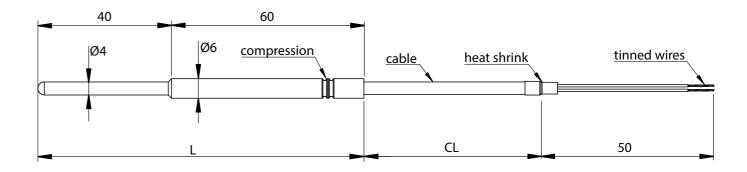
- autoclaves
- sterilization devices
- steam chambers
- manufacturing industry.



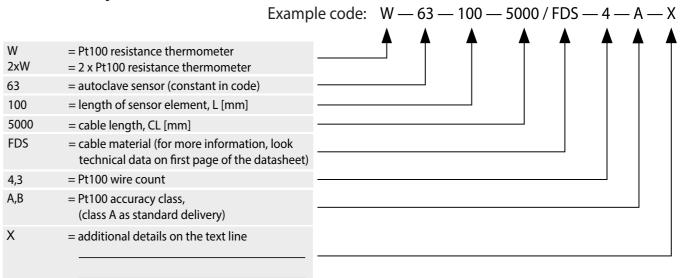
Technical data

Materials	AISI316/AISI 316L, maximum temperature +180 °C,					
Surface roughness	Ra = 0,6 µm					
Cable material	FDS = FEP wire insulation/braid shield/silicone jacket, max. +180 °C (medical grade silicone)					
Tolerances Pt100 (IEC 60751)	A tolerance $\pm 0.15 + 0.002$ x t, operating temperature $-100+450$ °C B tolerance $\pm 0.3 + 0.005$ x t, operating temperature $-196+600$ °C B 1/3 DIN, tolerance $\pm 1/3$ x (0.3 + 0.005 x t), operating temperature $-196+600$ °C B 1/10 DIN, tolerance $\pm 1/10$ x (0.3 + 0.005 x t), operating temperature $-196+600$ °C					
Temperature range	-60+180 °C					
Quality certificate	ISO 9001:2015 and ISO 14001:2015 issued by DNV					
IP rating	IP65, higher IP rating on request					

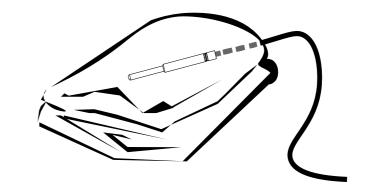
Drawing



Product code key



Installation example



EPIC® SENSORS

Threaded thermowells without cooling neck

Features

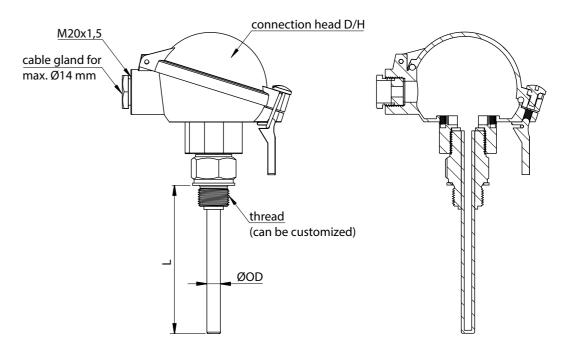
- according to DIN 43772 form 2
- fitted to application with thread, no welding required
- compact size allows installation in tight places
- ideal for low temperatures
- used to house mineral insulated temperature sensor element
- allows easy replacement of sensor element, without interupting the process
- gable gland for max Ø14 mm cable
- ATEX compatible Ex db version available
- 3D step models available on request.

Typical applications

- energy and power plant technology
- process industry
- chemical industry
- machinery and vessel construction
- manufacturing industry.



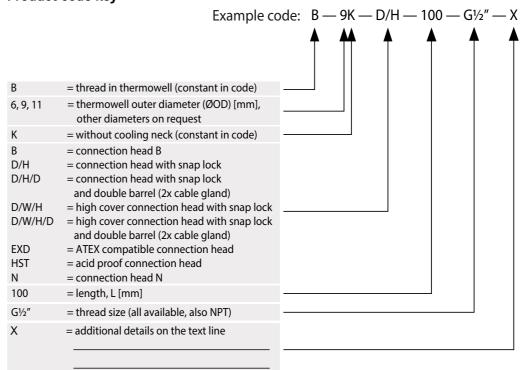
Drawing



Technical data

Material	AISI 316L / EN1.4404, maximum temperature +250 °C, temporarily +300 °C, Other materials on request					
Thread	G, R, metric and NPT, Other threads on request					
Diameter	Ø6 mm, Ø9 mm or Ø11 mm, Other diameters available on request					
Approvals	ATEX, IECEx, EAC Ex, EAC EMC, METROLOGICAL PATTERN APPROVAL					
Quality certificate	ISO 9001:2015 issued by DNV-GL					
IP rating	IP65, higher IP rating on request					

Product code key



EPIC® SENSORS

Threaded thermowells with cooling neck

Features

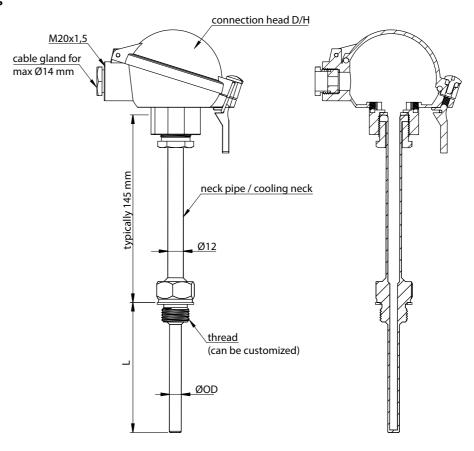
- according to DIN 43772 form 2G
- fitted to application with thread, no welding required
- neck pipe, also known as cooling neck, for heat source clearance
- used in applications where heat sensitive electronics, mainly transmitters, need clearance from heat source
- neck pipe lenght typically 145 mm
- allows separate insulator layer to be used between connection head and heat source
- thermowell material according to the application
- used to house mineral insulated temperature sensor element
- allows easy replacement of sensor element, without interupting the process
- gable gland for max Ø14 mm cable
- ATEX compatible Ex db version available
- 3D step models available on request.

Typical applications

- energy and power plant technology
- process industry
- chemical industry
- machinery and vessel construction
- manufacturing industry.



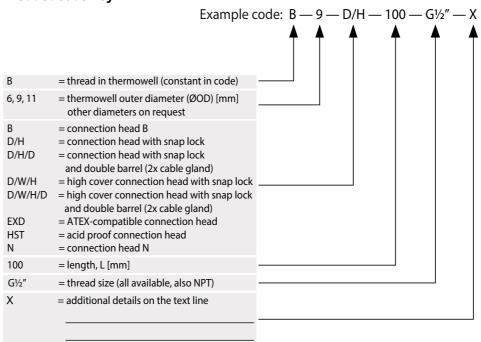
Drawing



Technical data

Materials	AISI 316L, maximum temperature +550 °C, temporarily +600 °C, Other materials on request						
Thread	R, metric and NPT, her threads on request						
Diameter	Ø6 mm, Ø9 mm or Ø11 mm, Other diameters available on request						
Neck pipe diameter	Typically Ø12 mm, Other diameters available on request						
Temperature range	Neck pipe length = 250 mm → maximum temperature +750 °C, Neck pipe length = 300 mm → maximum temperature +1000 °C, Neck pipe length = 350 mm → maximum temperature +1200 °C, Note: maximum temperature will be limited by the type of thermocouple insert used						
Approvals	ATEX, IECEx, EAC Ex, EAC EMC, METROLOGICAL PATTERN APPROVAL						
Quality certificate	ISO 9001:2015 issued by DNV-GL						
IP rating	IP65, higher IP rating on request						

Product code key



EPIC® SENSORS

Immersible thermowells

Features

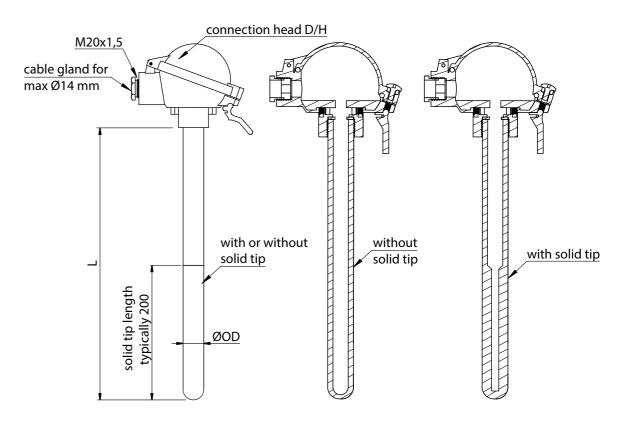
- immersion depth can be adjusted when installed with gas-tight threaded couplings or adjustable flanges
- used to house mineral insulated temperature sensor element
- allows easy replacement of sensor element, without interupting the process
- available as solid tip version with thicker tip material, for more wear resistance
- gable gland for max Ø14 mm cable
- ATEX compatible Ex db version available
- special coatings available to increase wear and heat resistance
- 3D step models available on request.

Typical applications

- energy and power plant technology
- process industry
- chemical industry
- machinery and vessel construction
- manufacturing industry.



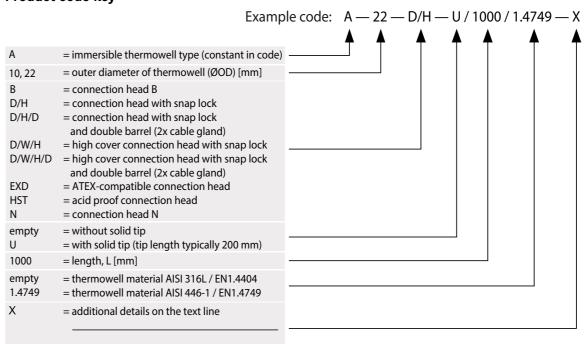
Drawing



Technical data

Materials	AISI 316L / EN1.4404, max. temperature +550 °C, temporarily +600 °C, AISI 446-1 / EN1.4749, max. temperature +1100 °C, temporarily +1200 °C Other materials available on request					
Diameter	Ø10 mm or Ø22 mm, Other diameters available on request					
Approvals	ATEX, IECEx, EAC Ex, EAC EMC, METROLOGICAL PATTERN APPROVAL					
Quality certificate	ISO 9001:2015 issued by DNV-GL					
IP rating	IP65, higher IP rating on request					
Special coatings	FEP - known as Teflon®, good for low temperature, exhaust gases and various acids, resistant to sunlight PFA - very similar to FEP, slightly better thermal stability and higher temperature resistance than FEP METCO - hardmetal coating especially for applications where sensors are exposed to grinding like crude oil pipes (sand/stones), rock wool blasting, etc. HALAR - for anticorrosion applications DIAMALLOY - corrosion protection with hard surface Other coating materials available on request					

Product code key



EPIC® SENSORS Welded thermowells

Features

- according to DIN 43772 form 2F
- fitted to application with weld
- typically used with threaded temperature sensor
- threaded temperature sensor has separate cooling neck and connection head
- threaded temperature sensor has mineral insulated temperature sensor element inside, which will be sleeved with welded thermowell
- used to protect MI cable sturctured sensor element
- in some cases welded thermowells are referred as weld-in thermowells, product is the same
- 3D step models available on request.

Typical applications

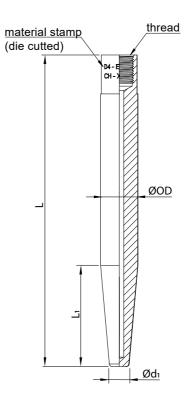
- energy and power plant technology
- process industry
- chemical industry
- machinery and vessel construction
- manufacturing industry.



Technical data

Materials L = 13CrMo44 / EN1.7335, max. temperature +550 °C, M = 10CrMo910 / EN1.7380, max. temperature +580 °C, O = 16Mo3 / EN1.5415, max. temperature +480 °C, K = AISI 316L / EN1.4404, max. temperature +600 °C Other materials available on request						
Thread	M18x1.5 or M14x1.5, Other threads available on request					
Diameter	Ø18 mm or Ø24 mm (tolerances class h7 according to ISO 286-2), Other diameters available on request					
Length	140 mm, 200 mm or 260 mm, Other lengths available on request					
Quality certificate	ISO 9001:2015 issued by DNV-GL					

Drawing



Product codes

Product Code	Thermowell	Material	L[mm]	Lı [mm]	Ød1 [mm]	ØOD [mm]	Tolerance	Thread	Compatible sensor element,
	type	Material	-[]	[]	pur [mm]	POD [IIIII]	(ISO 286-2)	inicad	diameter [mm] / length [mm
911890	D1	K - EN1.4404	140	65	12,5	24	h7	M18x1,5	6/315
911966	D1	L - EN1.7335	140	65	12,5	24	h7	M18x1,5	6/315
911907	D1	M - EN1.7380	140	65	12,5	24	h7	M18x1,5	6/315
911906	D1	O - EN1.5415	140	65	12,5	24	h7	M18x1,5	6/315
912061	D2	K - EN1.4404	200	125	12,5	24	h7	M18x1,5	6/375
912062	D2	L - EN1.7335	200	125	12,5	24	h7	M18x1,5	6/375
912063	D2	M - EN1.7380	200	125	12,5	24	h7	M18x1,5	6/375
912064	D2	O - EN1.5415	200	125	12,5	24	h7	M18x1,5	6/375
911161	D4	K - EN1.4404	200	65	12,5	24	h7	M18x1,5	6/375
911144	D4	L - EN1.7335	200	65	12,5	24	h7	M18x1,5	6/375
911165	D4	M - EN1.7380	200	65	12,5	24	h7	M18x1,5	6/375
911145	D4	O - EN1.5415	200	65	12,5	24	h7	M18x1,5	6/375
911967	D5	K - EN1.4404	260	125	12,5	24	h7	M18x1,5	6/435
911968	D5	L - EN1.7335	260	125	12,5	24	h7	M18x1,5	6/435
911457	D5	M - EN1.7380	260	125	12,5	24	h7	M18x1,5	6/435
911969	D5	O - EN1.5415	260	125	12,5	24	h7	M18x1,5	6/435
912065	D1/S	K - EN1.4404	140	65	9	18	h7	M14x1,5	3/315
912066	D1/S	L - EN1.7335	140	65	9	18	h7	M14x1,5	3/315
912067	D1/S	M - EN1.7380	140	65	9	18	h7	M14x1,5	3/315
912068	D1/S	O - EN1.5415	140	65	9	18	h7	M14x1,5	3/315
-	D2/S	K - EN1.4404	200	125	9	18	h7	M14x1,5	3/375
-	D2/S	L - EN1.7335	200	125	9	18	h7	M14x1,5	3/375
-	D2/S	M - EN1.7380	200	125	9	18	h7	M14x1,5	3/375
-	D2/S	O - EN1.5415	200	125	9	18	h7	M14x1,5	3/375
911162	D4/S	K - EN1.4404	200	65	9	18	h7	M14x1,5	3/375
911164	D4/S	L - EN1.7335	200	65	9	18	h7	M14x1,5	3/375
911166	D4/S	M - EN1.7380	200	65	9	18	h7	M14x1,5	3/375
911163	D4/S	O - EN1.5415	200	65	9	18	h7	M14x1,5	3/375
1074150	D5/S	K - EN1.4404	260	125	9	18	h7	M14x1,5	3/435
-	D5/S	L - EN1.7335	260	125	9	18	h7	M14x1,5	3/435
-	D5/S	M - EN1.7380	260	125	9	18	h7	M14x1,5	3/435
1005008	D5/S	O - EN1.5415	260	125	9	18	h7	M14x1,5	3/435

Where L = length, L₁ = tip length, ØOD = body diameter, Ød₁ = tip diameter

h7 tolerance according to ISO 286-2:

for 18 mm shaft, upper limit deviation 0 mm, lower limit deviation -0.018 mm for 24 mm shaft, upper limit deviation 0 mm, lower limit deviation -0.021 mm

SENSORS AND THERMOWELLS WITH SPECIAL COATING
WELDED THERMOWELLS

EPIC® SENSORS

Flanged thermowells

Features

- according to DIN 43772 form 2F
- fitted to application with bolts, no welding required
- allows the replacement of thermowell during process maintenance
- flanged thermowell with connection head typically houses the mineral insulated element for temperature sensing, this allows on the fly replacement of temperature sensor
- flanged thermowell with female thread and no connection head is typically used with threaded temperature sensor
- ATEX compatible Ex db version available
- special coatings available to increase wear and heat resistance
- 3D step models available on request.

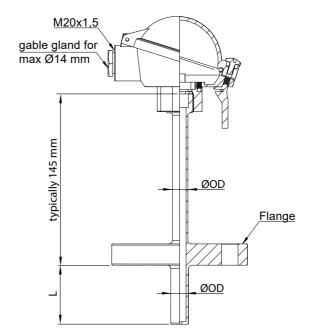
Typical applications

- energy and power plant technology
- process industry
- chemical industry
- machinery and vessel construction
- manufacturing industry.

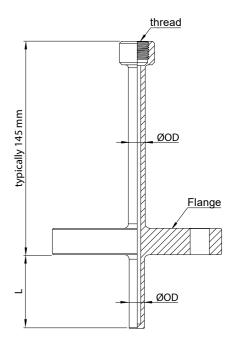


Drawing

Flanged thermowell with connection head:



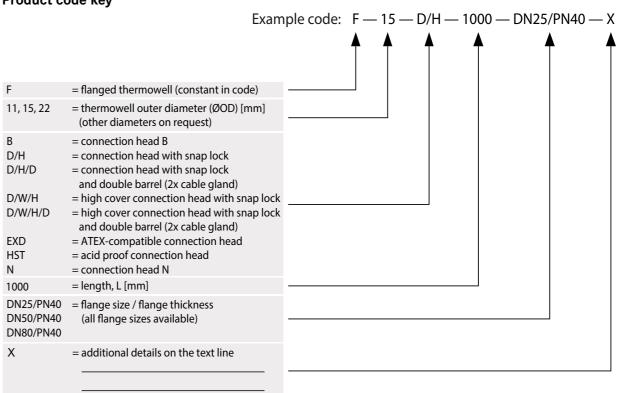
Flanged thermowell without connection head:



Technical data

Materials	13CrMo44 / EN1.7335, max. temperature +550 °C, 10CrMo910 / EN1.7380, max. temperature +580 °C, 16Mo3 / EN1.5415, max. temperature +480 °C, AISI 316L / EN1.4404, max. temperature +600 °C Other materials available on request
Flange	Flat face DIN EN 1092 -1, type 05A, Other flange types available on request
Thread	G, R, metric and NPT, Other threads on request
Diameter	Ø11 mm, Ø15 mm or Ø22 mm, Other diameters available on request
Approvals	ATEX, IECEx, EAC Ex, EAC EMC, METROLOGICAL PATTERN APPROVAL
Quality certificate	ISO 9001:2015 issued by DNV-GL
IP rating	IP65, higher IP rating on request
Special coatings	FEP - known as Teflon®, good for low temperature, exhaust gases and various acids, resistant to sunlight PFA - very similar to FEP, slightly better thermal stability and higher temperature resistance than FEP METCO - hardmetal coating especially for applications where sensors are exposed to grinding like crude oil pipes (sand/stones), rock wool blasting, etc. HALAR - for anticorrosion applications DIAMALLOY - corrosion protection with hard surface Other coating materials available on request

Product code key



EPIC® SENSORS

Threaded thermowells

Features

- fitted to application with thread, no welding required
- AISI 316L as delivery material, other materials on request
- length according to customer specific need
- external thread for process or enclosure attachment
- used to house MI cable structured sensor element
- HEX key shape for tightening purposes
- customer specific threads available
- 3D step models available on request.

Typical applications

- energy and power plant technology
- process industry
- chemical industry
- machinery and vessel construction
- manufacturing industry.

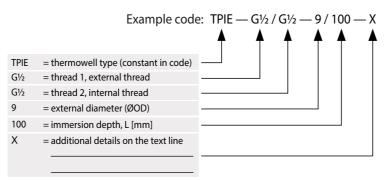


Technical data

Materials	AISI 316L / EN1.4404, max. temperature +550 °C, temporarily +600 °C, Other materials available on request
Thread	G, R, metric and NPT, Other threads available on request
Diameter	Ø9 mm, Other diameters available on request
Quality certificate	ISO 9001:2015 issued by DNV-GL

typically 20 thread 2 typically HEX27 thread 1 ØOD typically 9

Product code key



EPIC® SENSORS

Sensors and thermowells with special coating

Special coating materials:

- FEP known as a fluoropolymer,, good for low temperatures, exhaust gases and various acids, resistant to sunlight
- PFA very similar to FEP, slightly better thermal stability and higher temperature resistance than FEP
- METCO hardmetal coating especially for applications where sensors are exposed to grinding like crude oil pipes (sand/stones), rock wool blasting, etc
- HALAR for anticorrosion applications
- **DIAMALLOY** corrosion protection with hard surface
- other materials on request
- temperature range -200...+1200 °C depending on the coating material.

Most commonly coated sensor types:

- threaded temperature sensor without cooling neck (datasheet 1)
- threaded temperature sensor with cooling neck (datasheet 2)
- flanged temperature sensor (datasheet 3)
- immersible temperature sensor (datasheet 8).



ADJUSTABLE FLANGES

EPIC® SENSORSAdjustable flanges

Features

- temperature range +300 °C
- adjustable height, facilitates the installation and replacement of the temperature sensor element
- polished aluminium or cast steel with black powder lacquer coating, other materials on request
- with or without counter flange
- for element sizes Ø6mm, Ø15mm, Ø22mm and Ø32mm
- fitting to process with bolts, or welding
- 3D step models available on request.

Typical applications


- energy and power plant technology
- process industry
- chemical industry
- machinery and vessel construction
- manufacturing industry.




Technical data

Materials	polished aluminium, maximum temperature +300 °C, temporarily +350 °C, cast steel with lacquer coating, maximum temperature +300 °C, temporarily +350 °C Other materials on request
Element size	Ø6mm, aluminium flange, bolt fitting only Ø15mm, cast steel flange, with or without counter flange Ø22mm, cast steel flange, with or without counter flange Ø32mm, cast steel flange, with or without counter flange Other sizes on request

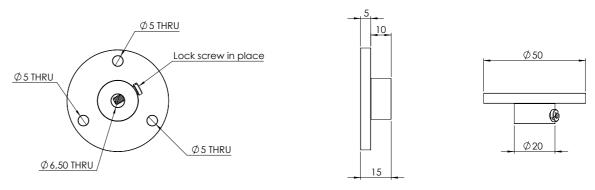
Installation examples



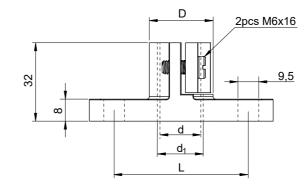


Drawing

For Ø6mm sensor element, aluminium, bolt fitting only, product code 5052098

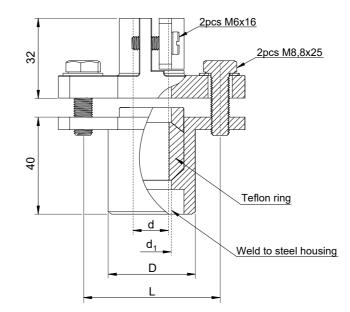


For Ø15mm, Ø22mm or Ø32mm sensor element, cast steel, bolt fitting only, no counter flange



Product Code Ød [mm] Ød ₁ [mm] D [mm] L [mm								
1018378	55							
1018382 22 23 33 70								
1018383 32 33 39 70								
where L = bolt distance, Ød = diameter of sensor element, Ød₁ = diameter of slot,								
D = neck dimension								

For Ø15mm, Ø22mm or Ø32mm sensor element, cast steel, weld fitting, with counter flange



911984 15 16 35 55 911985 22 23 40 70 911986 32 33 50 70 where L = bolt distance, Ød = diameter of sensor element,	Product Code	Ød [mm]	Ød₁[mm]	D [mm]	L[mm]				
911986 32 33 50 70 where L = bolt distance, Ød = diameter of sensor element,	911984 15 16 35 55								
where L = bolt distance, Ød = diameter of sensor element,	911985 22 23 40 70								
L = bolt distance, Ød = diameter of sensor element,	911986 32 33 50 70								
$\emptyset d_1$ = diameter of slot,									

WELDING SLEEVES WELDING SLEEVES

EPIC® SENSORS

Welding sleeves

Features

- typically used with welded thermowells or threaded thermowells
- welding sleeves are equipped with or without thread
- threadless sleeve is first welded to the process pipe and then bored to precise inner dimensions, thermowell type D1/S, D4/S, D1, D4 or D5 is then welded to the sleeve
- sleeve and thermowell must be same material for the welding to succeed
- welded thread sleeve is also first welded to process pipe, threaded thermowell is installed to the sleeve after
- 3D step models available on request.

Typical applications

- energy and power plant technology
- process industry
- chemical industry
- machinery and vessel construction
- manufacturing industry.

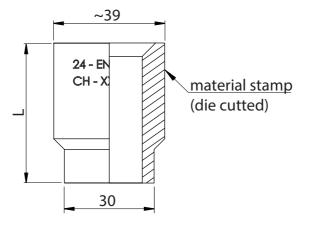


Technical data

Materials	L = 13CrMo44 / EN1.7335, max. temperature +550 °C, M = 10CrMo910 / EN1.7380, max. temperature +580 °C, O = 16Mo3 / EN1.5415, max. temperature +480 °C, K = AISI 316L / EN1.4404, max. temperature +600 °C Other materials available on request
Thread	G, R, metric and NPT, Other threads available on request
Internal diameter	Ø18 mm or Ø24 mm (tolerances class G7 according to ISO 286-2), Other diameters available on request
Quality certificate	ISO 9001:2015 issued by DNV-GL

Drawing

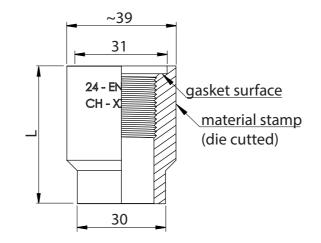
Welding sleeves for welded thermowells:



Product Code	Internal diameter [mm]	Material	Tolerance (ISO 286-2)	Compatible thermowell type
1025309	18	K - EN1.4404	G7	D1S and D4S
1025312	18	L - EN1.7335	G7	D1S and D4S
1025313	18	M - EN1.7380	G7	D1S and D4S
918138	18	O - EN1.5415	G7	D1S and D4S
912333	24	K - EN1.4404	G7	D1, D4 and D5
912331	24	L - EN1.7335	G7	D1, D4 and D5
912332	24	M - EN1.7380	G7	D1, D4 and D5
912334	24	O - EN1.5415	G7	D1, D4 and D5

G7 tolerance according to ISO 286-2: for 18 mm hole, upper limit deviation +0.024 mm, lower limit deviation +0.006 mm for 24 mm hole, upper limit deviation +0.028 mm, lower limit deviation +0.006 mm

Welded thread sleeves for threaded thermowells:



Product Code	Thread	Length, L [mm]
1025314	G1/2"	30
1002689	G1/2"	70
1003144	G1/2"	100
1028394	G1"	70

CONNECTION HEADS **CLAMP FITTINGS**

EPIC® SENSORS Clamp fittings

Features

- AISI 316L as standard delivery material, other materials
- clampping fitting for process pipe attachment
- thread fitting for enclosure attachment
- available for various pipe sizes
- special coatings available
- tailored solutions according to customer specific needs
- 3D step models available on request.

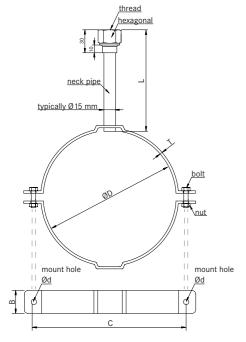
Typical Applications

- energy and power plant technology
- process industry
- chemical industry
- machinery and vessel construction
- manufacturing industry.

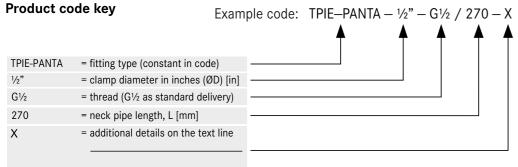




Material	AISI 316L, maximum temperature +550 °C, temporarily +600 °C, other materials on request
Thread	typically G½", G, R, NPT, M available as standard delivery, other threads on request
Quality certificate	ISO 9001:2015 issued by DNV-GL



Product Code	Clamp diameter ØD [mm]	Neck pipe length L [mm]	Clamp thickness T [mm]	Clamp width B [mm]	Bolt clearance C [mm]	Bolt hole diameter ød [mm]	Bolt size
1258443	(½ in) 21,3	80	2	25	44	7,5	M6x20
1258444	(½ in) 21,3	150	2	25	44	7,5	M6x20
1258445	(½ in) 21,3	270	2	25	44	7,5	M6x20
1258446	(½ in) 21,3	520	2	25	44	7,5	M6x20
1258447	(% in) 26,9	80	3	25	52	7,5	M6x20
5080611	(1 in) 33,7	80	3	25	57	7,5	M6x20
1258448	(1 in) 33,7	150	3	25	57	7,5	M6x20
5080617	(3 in) 88,9	80	3	40	120	9,5	M8x25
5080618	(4 in) 114,3	80	3	40	156	12	M10x35
5080573	(2 in) 60,3	80	3	40	91	9,5	M8x25
1258449	(2 in) 60,3	150	3	40	91	9,5	M8x25
5080621	(6 in) 168,3	80	4	40	206	12	M10x35
1258450	(6 in) 168,3	150	4	40	206	12	M10x35
5078506	(6 in) 168,3	270	4	40	206	12	M10x35
5080622	(8 in) 219,1	80	4	40	262	15	M12x35
5095157	(10 in) 273,0	80	4	50	316	15	M12x50
5132837	(12 in) 304,8	80	4	50	345	15	M12x50



EPIC® SENSORS Connection heads

Connection heads for EPIC® SENSORS temperature sensors can be purchased as accessories. The D/H types come with a quick release clip and blue epoxy varnish finishing as standard, but other connection heads for different applications are also available.



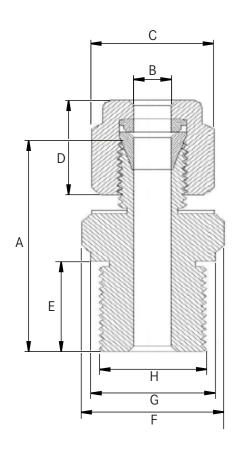
Product code	Туре	Code key letters
1020864	SS316 M24	HST
911970	BL M24	В
1027082	NA M24 Epoxy	N
1006145	DAN/H M24 Epoxy	D/H
917962	DAND/H	D/H/D
1006146	DAN/W/H M24 Epoxy	D/W/H
1180999	DAND/W/H	D/W/H/D
5105631	XD-AB M20x1,5 ATEX	EXD
1078902	DAA 32,5MM Epoxy	DAA

COMPRESSION FITTINGS

EPIC® SENSORS G INCHCompression fitting

Features

- G thread is equivalent to BSP thread
- parallel pipe threads
- compression fitting will allow tight process fitting without additional welding process for pipe like structures
- nearest metric equivalent may be used for C and F hex flates
- single ferrule (CPI type) will be used upto 2 mm ØOD tube, from 3 mm ØOD tube and onward double ferrule structure will be used.



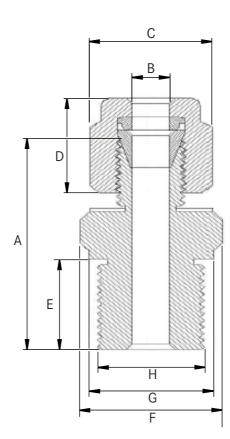
B [in]	H [in]	C [in]	D [mm]	A [mm]	E [mm]	F [in]	G [mm]
Tube OD	G Thread	Nut				Body	
1/8"	1/8"	7/16"	12,0	23,2	7,1	9/16"	13,8
3/16"	1/8"	1/2"	12,0	24,1	7,1	9/16"	13,8
1/4"	1/8"	9/16"	12,7	25,7	7,1	9/16"	13,8
1/8"	1/4"	7/16"	12,0	28,1	11,2	3/4"	18,2
3/16"	1/4"	1/2"	12,0	29,0	11,2	3/4"	18,2
1/4"	1/4"	9/16"	12,7	30,0	11,2	3/4"	18,2
5/16"	1/4"	5/8"	13,5	31,2	11,2	3/4"	18,2
3/16"	3/8"	1/2"	12,0	30,4	11,1	7/8"	21,7
1/4"	3/8"	9/16"	12,7	31,2	11,2	7/8"	21,4
5/16"	3/8"	5/8"	13,5	32,1	11,1	7/8"	21,7
3/8"	3/8"	11/16"	14,2	32,2	11,2	7/8"	21,4
1/2"	3/8"	7/8"	17,5	32,4	11,2	7/8"	21,4
1/18"	1/2"	7/16"	12,0	35,6	14,2	1.1/16"	25,8
3/16"	1/2"	1/2"	12,0	36,5	14,2	1.1/16"	25,8
1/4"	1/2"	9/16"	12,7	37,5	14,2	1.1/16"	25,8
5/16"	1/2"	5/8"	13,5	38,2	14,2	1.1/16"	25,8
3/8"	1/2"	11/16"	14,2	38,7	14,2	1.1/16"	25,8
1/2"	1/2"	7/8"	17,5	38,9	14,2	1.1/16"	25,8
1/8"	3/4"	7/16"	12,0	39,6	16,0	1.1/4"	31,0
3/16"	3/4"	1/2"	12,0	40,5	16,0	1.1/4"	31,0
1/4"	3/4"	9/16"	12,7	41,5	16,0	1.1/4"	31,0
5/16"	3/4"	5/8"	13,5	42,2	16,0	1.1/4"	31,0
3/8"	3/4"	11/16"	14,2	42,2	16,0	1.1/4"	31,0
1/2"	3/4"	7/8"	17,5	42,2	16,0	1.1/4"	31,0
5/8"	3/4"	1.1/16"	17,5	42,2	16,0	1.1/4"	31,0
3/4"	3/4"	9/8"	17,5	42,5	16,0	1.1/4"	31,0
1/8"	1"	7/16"	12,0	40,8	18,2	1.5/8"	40,5
3/16"	1"	1/2"	12,0	41,7	18,2	1.5/8"	40,5
1/4"	1"	9/16"	12,7	42,2	18,2	1.5/8"	40,5
5/16"	1"	5/8"	13,5	43,4	18,2	1.5/8"	40,5
1/2"	1"	7/8"	17,5	43,4	18,2	1.5/8"	40,5
3/4"	1"	9/8"	17,5	43,7	18,2	1.5/8"	40,5
1"	1"	1.1/2"	20,5	47,8	18,2	1.5/8"	40,5

EPIC® SENSORS G MMCompression fitting

Features

- G thread is equivalent to BSP thread
- parallel pipe threads
- compression fitting will allow tight process fitting without additional welding process for pipe like structures
- nearest metric equivalent may be used for C and F hex flates
- single ferrule (CPI type) will be used upto 2 mm ØOD tube, from 3 mm ØOD tube and onward double ferrule structure will be used.

B [mm]



[]	[]	[C[]	[, , []		. []	
Tube OD	G Thread	Nut				Body	
1	1/8"	5/16"	8,0	22,0	7,1	9/16"	13,8
1,5	1/8"	5/16"	8,0	22,0	7,1	9/16"	13,8
3	1/8"	7/16"	12,0	23,7	7,1	9/16"	13,8
4	1/8"	1/2"	12,0	24,6	7,1	9/16"	13,8
4,5	1/8"	1/2"	12,0	24,6	7,1	9/16"	13,8
6	1/8"	9/16"	12,7	25,1	7,1	9/16"	13,8
8	1/8"	5/8"	13,5	26,3	7,1	9/16"	13,8
3	1/4"	7/16"	12,0	28,6	11,2	3/4"	18,2
4	1/4"	1/2"	12,0	29,5	11,2	3/4"	18,2
4,5	1/4"	1/2"	12,0	29,5	11,2	3/4"	18,2
6	1/4"	9/16"	12,7	30,5	11,2	3/4"	18,2
8	1/4"	5/8"	13,5	31,2	11,2	3/4"	18,2
3	3/8"	7/16"	12,0	29,5	11,1	7/8"	21,7
4	3/8"	1/2"	12,0	30,4	11,1	7/8"	21,7
4,5	3/8"	1/2"	12,0	30,4	11,1	7/8"	21,7
6	3/8"	9/16"	12,7	31,4	11,1	7/8"	21,7
8	3/8"	5/8"	13,5	32,1	11,1	7/8"	21,7
3	1/2"	7/16"	12,0	35,6	14,2	1.1/16"	25,8
4	1/2"	1/2"	12,0	36,5	14,2	1.1/16"	25,8
4,5	1/2"	1/2"	12,0	36,5	14,2	1.1/16"	25,8
6	1/2"	9/16"	12,7	37,5	14,2	1.1/16"	25,8
8	1/2"	5/8"	13,5	38,2	14,2	1.1/16"	25,8
10	1/2"	11/16"	14,2	39,5	14,2	1.1/16"	25,8
12	1/2"	7/8"	17,5	39,5	14,2	1.1/16"	25,8
15	1/2"	1"	17,5	38,8	14,2	1.1/16"	25,8
3	3/4"	7/16"	12,0	39,6	16,0	1.1/4"	31,0
4	3/4"	1/2"	12,0	40,5	16,0	1.1/4"	31,0
4,5	3/4"	1/2"	12,0	40,5	16,0	1.1/4"	31,0
6	3/4"	9/16"	12,7	41,5	16,0	1.1/4"	31,0
8	3/4"	5/8"	13,5	42,2	16,0	1.1/4"	31,0
12	3/4"	7/8"	17,5	42,7	16,0	1.1/4"	31,0
15	3/4"	1"	17,5	42,7	16,0	1.1/4"	31,0
3	1"	7/16"	12,0	40,8	18,2	1.5/8"	40,5
4	1"	1/2"	12,0	41,7	18,2	1.5/8"	40,5
4,5	1"	1/2"	12,0	41,7	18,2	1.5/8"	40,5
6	1"	9/16"	12,7	42,7	18,2	1.5/8"	40,5
8	1"	5/8"	13,5	43,4	18,2	1.5/8"	40,5
12	1"	7/8"	17,5	43,9	18,2	1.5/8"	40,5
15	1"	1"	17,5	43,9	18,2	1.5/8"	40,5
17,5	1"	1"	17,5	43,9	18,2	1.5/8"	40,5

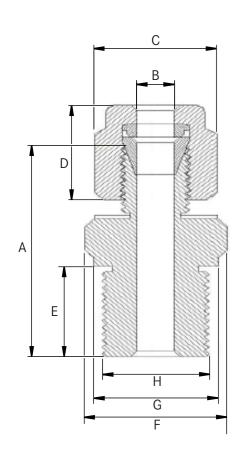
C[in] D[mm] A[mm] E[mm] F[in] G[mm]

COMPRESSION FITTINGS

EPIC® SENSORS METRIC FRACCompression fitting

Features

- parallel pipe threads
- compression fitting will allow tight process fitting without additional welding process for pipe like structures
- nearest metric equivalent may be used for C and F hex flates
- single ferrule (CPI type) will be used upto 2 mm ØOD tube, from 3 mm ØOD tube and onward double ferrule structure will be used

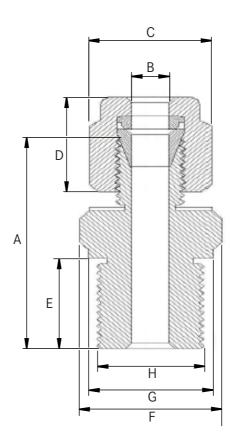


B [in] Tube OD	H Metric Thread	C Nut	D [mm]	A [mm]	E [mm]	F [in] Body	G [mm]
1/8"	M8x1	7/16"	12,0	23,3	7,5	9/16"	13,6
1/8"	M8x1,25	7/16"	12,0	23,3	7,5	9/16"	13,6
1/8"	M12x1	7/16"	12,0	27,2	11,0	11/16"	16,3
3/8"	M22x1,5	11/16"	14,2	35,5	13,0	9/8"	27,0

EPIC® SENSORS METRIC MMCompression fitting

Features

- parallel pipe threads
- compression fitting will allow tight process fitting without additional welding process for pipe like structures
- nearest metric equivalent may be used for C and F hex flates
- single ferrule (CPI type) will be used upto 2 mm ØOD tube, from 3 mm ØOD tube and onward double ferrule structure will be used.



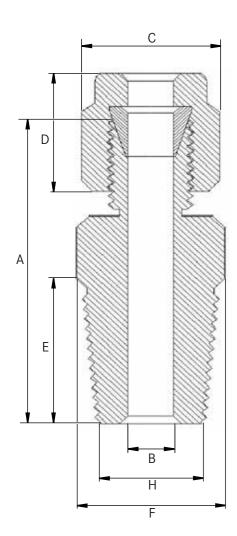
B [mm] Tube OD	H Metric Thread	C [in] Nut	D [mm]	A [mm]	E [mm]	F [in] Body	G [mm]
1	M6x1	5/16"	8,0	22,0	7,5	9/16"	13,6
1,5	M6x1	5/16"	8,0	22,0	7,5	9/16"	13,6
2	M6x1	5/16"	8,0	21,0	7,5	9/16"	13,6
1	M8x1	5/16"	8,0	22,0	7,5	9/16"	13,6
1,5	M8x1	5/16"	8,0	22,0	7,5	9/16"	13,6
2	M8x1	5/16"	8,0	21,0	7,5	9/16"	13,6
4	M8x1	1/2"	12,0	25,0	7,5	9/16"	13,6
4,5	M8x1	1/2"	12,0	25,0	7,5	9/16"	13,6
3	M10x1	7/16"	12,0	27,5	11,0	11/16"	16,5
6	M10x1	9/16"	12,7	29,0	11,0	11/16"	16,5
5,5	M12x1	9/16"	12,7	29,0	11,0	11/16"	16,3
6	M12x1	9/16"	12,7	29,0	11,0	11/16"	16,3
8	M12x1	5/8"	13,5	30,0	11,0	11/16"	16,3
3	M14x1,5	7/16"	12,0	27,0	11,0	3/4"	18,2
9	M14x1,5	11/16"	14,2	30,0	11,0	3/4"	18,2
6	M16x1,5	9/16"	12,7	28,5	11,0	7/8"	21,4
6	M18x1,5	9/16"	12,7	28,5	11,0	7/8"	21,4
1,5	M20x1,5	5/16"	13,0	28,0	11,2	1"	24,5
3	M20x1,5	7/16"	13,5	28,0	11,2	1"	24,5
4,8	M20x1,5	1/2"	12,0	31,7	11,2	1"	24,5
6	M20x1,5	9/16"	12,7	32,7	11,2	1"	24,5

COMPRESSION FITTINGS

EPIC® SENSORS NPT INCHCompression fitting

Features

- NPT thread is equivalent to BSPT thread
- tapper pipe threads
- compression fitting will allow tight process fitting without additional welding process for pipe like structures
- nearest metric equivalent may be used for C and F hex flates
- single ferrule (CPI type) will be used upto 2 mm ØOD tube, from 3 mm ØOD tube and onward double ferrule structure will be used



B [in]	H [in]	C [in]	D [mm]	A [mm]	E [mm]	F [in]
Tube OD	NPT Thread	Nut				Body
1/16"	1/8"	5/16"	8,0	22,1	9,6	7/16"
1/8"	1/8"	7/16"	12,0	23,8	9,6	7/16"
3/16"	1/8"	7/16"	12,0	24,9	9,6	7/16"
1/4"	1/8"	9/16"	12,7	25,4	9,6	7/16"
1/8"	1/4"	7/16"	12,0	28,9	14,2	9/16"
3/16"	1/4"	1/2"	12,0	29,5	14,2	9/16"
1/4"	1/4"	9/16"	12,7	30,7	14,2	9/16"
1/8"	3/8"	7/16"	12,0	29,5	14,2	11/16"
3/16"	3/8"	1/2"	12,0	30,5	14,2	11/16"
1/4"	3/8"	9/16"	12,7	31,0	14,2	11/16"
5/16"	3/8"	5/8"	13,5	32,2	14,2	11/16"
1/8"	1/2"	7/16"	12,0	35,5	19,0	7/8"
3/16"	1/2"	1/2"	12,0	36,5	19,0	7/8"
1/4"	1/2"	9/16"	12,7	37,3	19,0	7/8"
5/16"	1/2"	5/8"	13,5	38,2	19,0	7/8"
3/8"	1/2"	11/16"	14,2	38,7	19,0	7/8"
1/2"	1/2"	7/8"	17,5	38,7	19,0	7/8"
1/8"	3/4"	7/16"	12,0	36,5	19,0	1,1/16"
3/16"	3/4"	1/2"	12,0	37,5	19,0	1,1/16"
1/4"	3/4"	9/16"	12,7	38,6	19,0	1,1/16"
5/16"	3/4"	5/8"	13,5	39,8	19,0	1,1/16"
1/2"	3/4"	7/8"	17,5	40,3	19,0	1,1/16"
1"	3/4"	1,1/2"	20,5	42,2	19,0	1,1/16"
1/8"	1"	7/16"	12,0	40,9	23,5	1,3/8"
3/16"	1"	1/2"	12,0	42,0	23,5	1,3/8"
1/4"	1"	9/16"	12,7	42,0	23,5	1,3/8"
1"	1"	1,1/2"	20,5	46,7	23,5	1,3/8"

EPIC® SENSORS NPT MMCompression fitting

Features

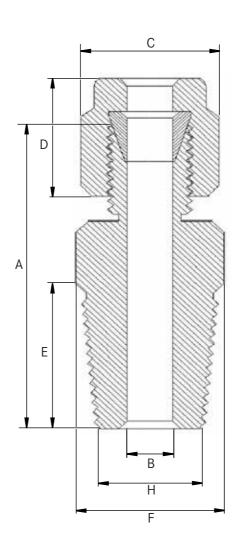
- NPT thread is equivalent to BSPT thread
- tapper pipe threads
- compression fitting will allow tight process fitting without additional welding process for pipe like structures
- nearest metric equivalent may be used for C and F hex flates
- single ferrule (CPI type) will be used upto 2 mm ØOD tube, from 3 mm ØOD tube and onward double ferrule structure will be used

B [mm]

H [in]

C [in]

D [mm] | A [mm] | E [mm] |



Tube OD	NPT Thread	Nut				Body
1	1/16"	5/16"	8,0	22,0	9,5	8
1	1/8"	5/16"	8,0	22,1	9,6	7/16"
1,5	1/8"	5/16"	8,0	22,1	9,6	7/16"
3	1/8"	7/16"	12,0	23,8	9,6	7/16"
4	1/8"	1/2"	12,0	24,9	9,6	7/16"
4,5	1/8"	1/2"	12,0	24,9	9,6	7/16"
6	1/8"	9/16"	12,7	25,4	9,6	7/16"
3	1/4"	7/16"	12,0	28,9	14,2	9/16"
4	1/4"	1/2"	12,0	29,5	14,2	9/16"
4,5	1/4"	1/2"	12,0	29,5	14,2	9/16"
6	1/4"	9/16"	12,7	30,7	14,2	9/16"
8	1/4"	5/8"	13,5	31,2	14,2	9/16"
3	3/8"	7/16"	12,0	29,5	14,2	11/16"
4	3/8"	1/2"	12,0	30,5	14,2	11/16"
4,5	3/8"	1/2"	12,0	30,5	14,2	11/16"
6	3/8"	9/16"	12,7	31,0	14,2	11/16"
8	3/8"	5/8"	13,5	32,2	14,2	11/16"
3	1/2"	7/16"	12,0	35,5	19,0	7/8"
4	1/2"	1/2"	12,0	36,5	19,0	7/8"
4,5	1/2"	1/2"	12,0	36,5	19,0	7/8"
6	1/2"	9/16"	12,7	37,3	19,0	7/8"
8	1/2"	5/8"	13,5	38,2	19,0	7/8"
10	1/2"	11/16"	14,2	38,7	19,0	7/8"
12	1/2"	7/8"	17,5	38,7	19,0	7/8"
15	1/2"	1"	17,5	38,7	19,0	7/8"
3	3/4"	7/16"	12,0	36,5	19,0	1,1/16"
4	3/4"	1/2"	12,0	37,5	19,0	1,1/16"
4,5	3/4"	1/2"	12,0	37,5	19,0	1,1/16"
6	3/4"	9/16"	12,7	38,6	19,0	1,1/16"
8	3/4"	5/8"	13,5	39,8	19,0	1,1/16"
12	3/4"	7/8"	17,5	40,3	19,0	1,1/16"
15	3/4"	1"	17,5	40,3	19,0	1,1/16"
3	1"	7/16"	12,0	40,9	23,5	1,3/8"
4,5	1"	1/2"	12,0	42,0	23,5	1,3/8"
6	1"	9/16"	12,7	42,0	23,5	1,3/8"
-						

CONNECTORS FOR THERMOCOUPLES


COMPENSATING CABLES

The connectors are available with male and female contacts and are always made of materials suitable for that type of thermocouple. The color of the connector housing depends on the type of thermocouple, e.g. the type K connector is normally green because the type K cable is green according to the IEC 60584 standard.

There are two different thermocouple connector sizes available, the standard type (STD) and the compact type (MINI).


Product code	Туре
911476	J-STD-Female
911475	J-STD-Male
911477	J-MINI-Female
911478	J-MINI-Male
911440	K-STD-Female
911439	K-STD-Male
911442	K-MINI-Female
911441	K-MINI-Male
1089977	N-STD-Female
1089978	N-STD-Male
1023763	S-STD-Female
1083322	S-STD-Female 350°C
1023764	S-STD-Male
1083323	S-STD-Male 350°C
1017789	Cable clamps for STD connectors

Other types are quoted upon request.



The thermocouple between the hot and cold ends of the sensor, must use the correct cable to avoid measurement errors due to different materials. The cables used are either extension cable type (X) or compensation cable type (C).

Our stock items are silicon insulated compensating cables according to the IEC 60584 standard, with a maximum temperature of +180 °C. The cable structure of the one pair cables for a J, K and S type thermocouple sensor is $2 \times 1,5 \text{ mm}^2$.

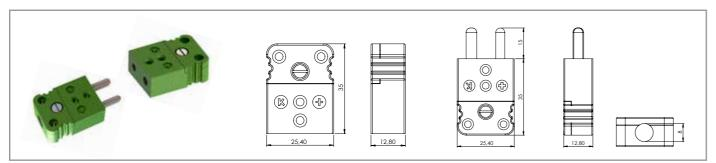


Stock items

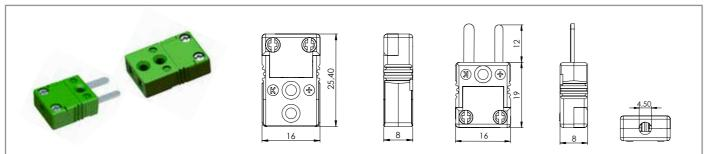
Product code	Designation	Number of cores and wire sizes	Colors +/-/ sheath	Outer diameter mm
903242	NiCr/Ni 2G ST 2G K	2x1.5	grn/wht/grn	7.50 (±0.15)
1084278	NiCr/Ni 2G ST 2G K	3x(2x1.5)	grn/wht/grn	9.50 (±0.15)
911884	NiCr/Ni 2G ST 2G K	6x(2x1.5)	grn/wht/grn	13.40 (±0.15)
1084281	NiCr/Ni 2G ST 2G K	8x(2x1.5)	grn/wht/grn	14.90 (±0.15)
903256	PtRh/Pt 2G ST 2G S	2x1.5	ora/wht/ora	7.50 (±0.15)
1002534	PtRh/Pt 2G ST 2G S	2x(2x1.5)	ora/wht/ora	8.50 (±0.15)
903257	Fe/CuNi 2G ST 2G J	2x1.5 SIL	bck/wht/bck	7.50 (±0.15)
1210658	NiCrSi/NiSi 2G ST 2G N	2x1.5	pnk/wht/pnk	7.50 (±0.15)

Color abbreviations bck = black, grn = green, ora = orange, pnk = pink, wht = white. Other cable types and wire structures can be delivered on request.

STD



MINI



THERMOCOUPLE CABLE STANDARDS (COLOR CODES)

SERVICES

New standards:	IEC 60584-3	DIN EN 60584	ISA MC 96.1
Thermo Type	IEC 584	DIN 43714	ANSI MC 96.1
NiCr-Ni / K KCA: Fe-CuNi	+ green/ - white Jacket: green	+ red/ - green Jacket: green	+ yellow/ - red Jacket: yellow
Fe-CuNi / L		+ red/ - blue Jacket: blue	
Fe-CuNi / J	+ black/ - white Jacket: black		+ white/ - red Jacket: black
Pt10Rh-Pt / S SCA: E-Cu/A-Cu	+ orange/ - white Jacket: orange	+ red/ - white Jacket: white	+ black/ - red Jacket: green
Pt13Rh-Pt / R RCA: E-Cu/A-Cu	+ orange/ - white Jacket: orange	+ red/ - white Jacket: white	+ black/ - red Jacket: green
Pt30Rh-Pt6Rh / B BC: S-Cu/E-Cu	+ grey/ - white Jacket: grey		+ grey/ - red Jacket: grey
NiCrosil-Nisil / N	+ pink/ - white Jacket: pink		
Cu-CuNi / U		+ red/ - brown Jacket: brown	
Cu-CuNi / T	+ brown/ - white Jacket: brown		
NiCr-CuNi / E	+ purple/ - white Jacket: purple	+ red/ - purple Jacket: purple	+ purple/ - red Jacket: purple

FACTORY CALIBRATION

Factory calibrations are done with two calibration ovens, which perform in a temperature range of -25...+660 °C.

- Factory calibration is recommended to be done in two measuring points minimum.
- More calibration points can be used depending on the calibration temperature range.
- Factory calibration can be done for RTD and TC sensors.
- The minimum length of the sensor to be calibrated is 255 mm. This limitation does not apply to cable sensors.
- Factory calibration can be executed for sensors with an outer diameter of 3 mm, 4 mm, 6 mm, 8 mm or 10 mm.
- The calibration devices are able to work with single sensors or a combination of a sensor and transmitter connected together.
- In the factory calibration service, customers get a calibration certificate which includes customer data, product data and calibration results with a measuring data table and graph.
- If the factory calibration is not an adequate proof of measuring value deviation, we can, on customers' behalf have the sensors (and transmitters) send to an accredited laboratory for a third party laboratory calibration.

What is calibration?

Temperature sensor deviation in individual points of a measuring range is defined by comparing the readout of the sensor to be calibrated to another reference sensor, of which the readout accuracy is known. The objective of the calibration is to define the deviation between a measured value and a corresponding reference value.

Why calibrate?

Through calibration you can achieve many advantages besides measuring accuracy, for example:

- Traceability for temperature measuring results
- Certainty for temperature measuring results
- Optimizing production process quality, consistency and efficiency
- Energy savings due process control driven by accurate measurements
- Reduced pollution due process control driven by accurate measurements
- Savings in material costs
- Minimizing risk of unexpected repairs and changes of process machinery and sensors.

DESIGN AND ENGINEERING

We can assist you with designing, engineering and documenting of temperature sensors. Whether it is a detailed feature of one sensor or a complete solution, our know-how and practical experience are at your disposal.

Power plant applications

We have experience in designing special temperature measurement applications for power plants and their boilers. We have implemented many different measurement applications for soda, fluidized bed and grate boilers as well as waste incineration plants.

Metal processing applications

Temperature measurement for very demanding conditions in the different stages of metal processing is also our expertise. Ceramic and various coated thermowells and their special applications have been executed in collaboration with customers.

Chemical industry applications

Highly corrosion-resistant temperature measurement in demanding conditions of the chemical industry is our specialty. We have decades experience in designing multipoint temperature measurement for different types of tanks and basins.

We have even designed a specific product suitable for trace heating temperature measurement. The trace heating sensor is qualified for high temperatures of MI-heating and explosive atmospheres.

Mechanical engineering applications

Customized and tailor-made temperature sensors according to customers' specifications are our know-how at its best.

Modeling

3D models can be created of any application as we use SolidWorks and AutoCAD design software. Just send us information of the desired measuring application and we are happy to help you.

Follow Lapp Automaatio!



Lapp Automaatio Oy Martinkyläntie 52 FI-01720 Vantaa, Finland

epicsensors.com lappautomaatio.com

