

SUR-94

- meter with a large, 20 mm high, LED display
- universal input: 0/4-20 mA, 0-10V, 0-150 mV, RTD or TC
- 0, 2 or 4 REL / OC outputs
- analogue output: active or passive, power supply output: 24V DC
- RS-485 / Modbus RTU
- signal peak value detection
- free configuration software S-Config

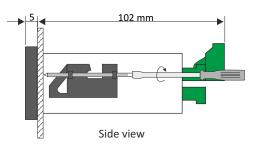
The **SUR-94** meter is equipped with one universal input, type: 0/4-20 mA, 0-10V, 0-150 mV, Pt 100/500/1000 or TC (K, S, J, T, N, R, B, E). During the measurement process only one kind of input is available. Temperature of cold ends is compensated automatically. RTD and TC inputs feature with fully linearized characteristics. Thanks to wide range of characteristic curves (linear, square root, quadratic, user-defined and volume characteristic for cylindrical tanks) the meters may be used in various process control systems. The 24V DC / 100 mA output is designed to supply measuring transducers, and the RS-485 port enables data transmission in production process monitoring systems. The REL / OC control outputs can adjust the level of measured signal and are controlled according to one or two threshold values. Moreover, the meter can be equipped with analogue outputs, according to the customer selection: active current output, passive isolated current output or active voltage output. The meter can be configured with the local keyboard or free S-Config software via the RS-485 communication port.

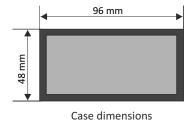
TECHNICAL DATA

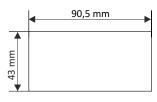
Power supply Power consumption	19V ÷ 50V DC; 16V ÷ 35V AC or 85 ÷ 260V AC/DC or 12V AC/DC, all separated for 12V AC/DC, 85 ÷ 260V AC/DC and 16V ÷ 35V AC power supply: max. 6,5 VA; for 19V ÷ 50V DC power supply: max. 6,5 W
Display	LED, 4 x 20 mm high, red (green - on request), brightness adjustable in 8 steps
Displayed values	-999 ÷ 9999 + decimal point
Input	<u>current:</u> 0-20 mA or 4-20 mA, input resistance < 65 Ω (typ. 30 Ω), overload-protected, input current limited to 50 mA; <u>voltage:</u> 0-5 V, 1-5V, 0-10V or 2-10V, input resistance > 100 kΩ <u>milivoltage:</u> 0-60 mV, 0-75 mV, 0-100 mV, 0-150 mV, input resistance > 1,5 MΩ <u>thermoresistance:</u> Pt100, Pt500, Pt1000 (automatic recognition of 2, 3 and 4-conductor connection, resistance compensation of connecting conductors to 20 Ω at any conductor); measuring range: -100° C $\div 600^{\circ}$ C <u>thermocouple:</u> type K, S, J, T, N, R, B, E; measuring range: K: -200° C $\div +1370^{\circ}$ C; S: -50° C $\div +1768^{\circ}$ C; J: -210° C $\div +1200^{\circ}$ C; T: -200° C $\div +400^{\circ}$ C; N: -200° C $\div +1300^{\circ}$ C; R: -50° C $\div +1768^{\circ}$ C; B: $+250^{\circ}$ C $\div +1820^{\circ}$ C; E: -200° C $\div +1000^{\circ}$ C accepted prolonged input overload: 20%
Accuracy	0.1% @25°C ± one digit (inputs: current, voltage, milivoltage, thermoresistance, thermocouple K, J, E); 0.2%@ 25°C (thermocouple N), 0.5%@25°C (thermocouple S, T, R, B)
Stability	50 ppm/°C
Binary outputs	0, 2 or 4 x REL I _{max} =1A, U _{max} =30VDC/250VAC (cosø=1) or OC I _{max} =30mA, U _{max} =30VDC, P _{max} =100mW
Analogue output (available with 2 x REL or OC, see ordering)	<u>active current:</u> operating range 0/4-20 mA (max. 0-24 mA), load resistance 700 Ω max., resolution 13 bit <u>passive current:</u> isolated, operating range 4-20 mA (max. 2,8-24 mA), load resistance 600 Ω@24VDC, resolution 13 bit <u>active voltage:</u> operating range 0/1-5V, 0/2-10V (max. 0-11V), load resistance min. 2000 Ω, resolution 13 bit
Power supply output	24V DC +5%, -10% / max. 100 mA (24V and 85 ÷ 260V AC/DC), stabilized; 24V DC +5% / max. 50 mA (for 12V AC/DC)
Communication interface	RS-485, 8N1 and 8N2, 1200 bit/s ÷ 115200 bit/s, Modbus RTU (not galvanically isolated)
Operating temp.	0°C ÷ +50°C (standard), -20°C ÷ +50°C (option)
Storage temp.	-10°C ÷ +70°C (standard), -20°C ÷ +70°C (depending on option)
Protection class	IP 65 (front), optional integrated frame for panel cut-out sealing; IP 20 (case and connection clips)
Case	panel mounting; material: NORYL - GFN2S E1
Dimensions	<u>case (WxHxD)</u> : 96 x 48 x 100 mm <u>panel cut-out dimensions</u> : 90,5 x 43 mm <u>installation depth</u> : min. 102 mm <u>board thickness</u> : standard 7 mm or other depending on used board thickness brackets (see Accessories)
Weight	230 g max.

🖸 simex

DIMENSIONS

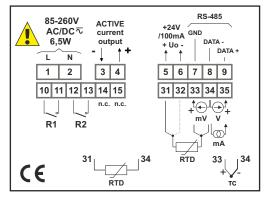




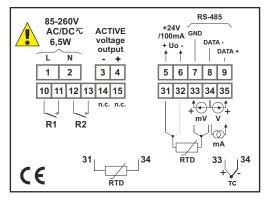


Panel cut-out dimensions

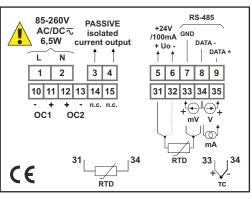
EXAMPLARY PIN ASSIGNMENTS



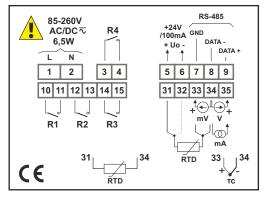
version with 2 x REL and 1 x AO 0/4-20 mA, active



version with 2 x REL and 1 x AO 0/1-5V, 0/2-10V, active



version with 2 x OC and 1 x AO 4-20 mA, passive



version with 4 x REL

ORDERING

type of outputs:

- **00** : no output
- 21 : 2 x REL
- 22:2 x OC
- 33 : 2 x REL + 1 x AO (0/4-20 mA, active, non-isolated)
- **34** : 2 x OC + 1 x AO (0/4-20 mA, active, non-isolated)
- **39** : 2 x REL + 1 x AO (4-20 mA, passive, isolated)
- **3A** : 2 x OC + 1 x AO (4-20 mA, passive, isolated)
- **3B**: 2 x REL + 1 x AO (0/1-5V, 0/2-10V, active, non-isolated)
- **3C** : 2 x OC + 1 x AO (0/1-5V, 0/2-10V, active, non-isolated)
- 41 : 4 x REL
- **42** : 4 x OC

SUR-94-1J<u>XX</u>-1-<u>X</u>-XX1

- <u>options:</u>
 - 00 : no options
 - **01** : integrated frame for panel cut-out sealing
 - 03 : green colour LED display
 - 04 : integrated frame for panel cut-out sealing + green colour LED display
 - 08 : operating temp. -20°C ÷ +50°C
 - OP : integrated frame for panel cut-out sealing + operating temp. -20°C ÷ +50°C
 - **0L** : green colour LED display + operating temp. -20°C ÷ +50°C
 - **0T** : integrated frame for panel cut-out sealing + green colour LED display + operating temp. -20°C ÷ +50°C

power supply:

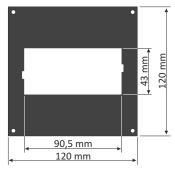
- 3:24V AC/DC
- 4 : 85V ÷ 260V AC/DC
- 5 : 12V AC/DC

KKATAEN_v1.21.121



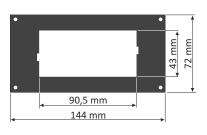
MOUNTING PLATES





SMP-99/94

to mount 96 x 48 mm size unit in place of 96 x 96 mm cut-out



SMP-147/94 to mount 96 x 48 mm size unit in place of 144 x 72 mm cut-out

BOARD THICKNESS BRACKETS / ADAPTORS



SPH-07 1 ÷ 7 mm board thickness brackets (2 pcs) standard included with device



SPH-45 1 ÷ 45 mm board thickness brackets (2 pcs)



SPH-05 1 ÷ 5 mm board thickness brackets (2 pcs)



1 ÷ 45 mm board thickness brackets (2 pcs)

SRH-94 brackets for mounting devices on DIN 35/7.5 or 15 rail (2 pcs)

SOFTWARE





CONVERTERS



S-Config 2 is used for the simultaneous detection of devices in multiple Modbus RTU networks and allows user to change the configuration of most of them. For each detected device a list of its registers, which the user can modify, is displayed and also additional informations about device parameters (type, address in the network, etc.). **S-Config** software can be downloaded from SIMEX website at **www.simex.pl**

SimCorder Soft is a visualisation application created to facilitate work with advanced networks of the SIMEX devices, for acquisition, visualisation, reporting, archiving, exporting and printing of measurement data from all network devices. You can download measurements from the devices automatically or on demand. There is a possibility of immediate notification about emergency states via SMS or e-mail, which will often allow to quickly resolve an arising problem while avoiding long and expensive stoppages. You can view the measurement data, emergency states and configuration via the internet at every time.

The **SRS-U4** module is designed to connect a USB host to slave devices equipped with RS-485 interface. The PC with special software can be used as a host. The **SRS-U4** unit guarantees full galvanic isolation between USB and RS-485 circuits. The converter can work with any devices equipped with RS-485 interface and contains integrated circuit which supports USB 1.1 and USB 2.0 standards. The main purpose is connection of PC host computer with industrial data acquisition and visualisation systems based on RS-485 interface.

The SRS-U4 can be also manufactured with DIN mounting adaptor.